BERRY BAY COMMUNITY DEVELOPMENT DISTRICT

APRIL 4, 2024

AGENDA PACKAGE



2005 PAN AM CIRCLE, SUITE 300 TAMPA. FL 33067

Berry Bay Community Development District

Board of Supervisors Carlos de la Ossa, Chair Nicholas Dister, Vice-Chairman Ryan Motko, Assistant Secretary Kelly Evans, Assistant Secretary Chloe Firebaugh, Assistant Secretary

District Staff Brian Lamb, District Secretary Angie Grunwald, District Manager John Vericker, District Counsel Tonja Stewart, District Engineer

Regular Meeting Agenda

Thursday, April 4, 2024, at 2:00 p.m.

The Regular Meetings of Berry Bay Community Development District will be held on April 4, 2024, at 2:00 p.m. at the offices of Inframark located at 2005 Pan Am Circle, Suite 300, Tampa, FL 33607. For those who intend to call in below is the Zoom link information. Please let us know at least 24 hours in advance if you are planning to call into the meeting.

Join Teams Meeting Meeting ID: 269 799 195 597 Passcode: GENVe4

Dial-in by Phone Phone +1 646-838-1601 **Pin:** 449 962 322# *All cellular phones and pagers must be turned off during the meeting.*

REGULAR MEETINGS OF THE BOARD OF SUPERVISORS

1. CALL TO ORDER/ROLL CALL

2. PUBLIC COMMENT ON AGENDA ITEMS (Each individual has the opportunity to comment and is

limited to three (3) minutes for such comment)

3. BUSINESS ITEMS

- A. Consideration of Landscape Proposal for Amenity Center Mulch
- B. Discussion on Landscaping Improvement for Roundabout End Caps

4. CONSENT AGENDA

- A. Review of the Executed Minutes from March 7, 2024, Regular Meeting
- B. Consideration of Operation and Maintenance Expenditures February 2024
- C. Acceptance of the Financials and Approval of the Check Register for February 2024

5. VENDOR AND STAFF REPORTS

- A. District Counsel
- B. District Engineer
- C. District Manager
 - i. Community Inspection Report
 - ii. Aquatics Report

6. BOARD OF SUPERVISORS REQUESTS AND COMMENTS

7. PUBLIC COMMENTS

8. ADJOURNMENT

*The next regularly scheduled meeting is May 2, 2024, at 2:00 p.m.

Third Order of Business

3A.



Property: Berry Bay CDD 4982 Eagle Rock Dr Wimauma, FL 33598 Office # 813-873-7300 Cell # 813-309-2439 Email: Gary.Schwartz@Inframark.com Proposed by: Kody Dafoe Email: kdafoe@westcoastlawns.com Proposal Date: 03/19/2024 Contract #: 10087

Contact: Gary Schwartz

Amenity center mulch installation

Install 70 yards of Pine park nuggets around amenity center, mail boxes, pool, playground and parking lot. Please see map below for areas, Mulched areas will be inside red circle.



Proposal Pricing is valid for 30 days from the proposal date.

PROJECT TOTAL: \$5,250.00

Terms and Conditions:

- Services: For any Additional Work, terms and pricing must be proposed in a change order with such change order executed by both parties. Any such change order will become a part of this Agreement, with the executed change order controlling to the extent of any conflict between such executed change order and this Agreement.
- 2. Terms: Association/Owner shall pay any invoice within thirty (30) days following receipt thereof, and hereby agrees to pay interest at a rate equal to the lesser of 1.5% per month or the highest legal rate on all accounts not received within 45 days of invoice date. Further, the Association/Owner shall be responsible for any collection costs incurred by the Contractor in the collection of sums past due under this Agreement, including attorneys' fees and costs incurred. Without prejudice to the Contractor's other rights and remedies, the Contractor may halt any further work and services if the Association/Owner has failed to pay sums due hereunder.
- 3. Insurance: Contractor will maintain adequate general liability insurance, broad form contractual liability insurance, and worker's compensation to meet its legal requirements throughout the term of this Agreement. The contractor shall furnish a Certificate of Insurance describing coverage in effect and naming the Association/Owner as an additional insured on any general liability insurance. Association/Owner shall maintain its own liability insurance providing coverage for bodily injury, death, and property damage to any invitee of the Property, and property damage insurance against fire, vandalism, and other perils covering the value of the Property.
- 4. Property Damage: Association/Owner is responsible for notifying the Contractor of any underground utilities or irrigation systems and other Property conditions. The Contractor is not responsible for any damage, including irrigation components, cable lines, power lines, etc. that may occur in the installation process without prior knowledge of location or whereabouts. The Contractor is not responsible for the condition of the landscape due to drought, freeze, or storm damage. In the event of any damage, Association/Owner and administrative representative of the Contractor must allow forty-eight (48) hours for the Contractor to inspect said damage, and the Contractor shall establish the cause at its reasonable discretion. If the damage was caused by the negligence of the Contractor, the Contractor may, at its option, either repair or pay for the repair of any such damage, but only to the extent caused by the Contractor shall be billed to the Contractor directly and will not be deducted from sums owed to the Contractor by the Owner.
- 5. Limitation of Liability: The contractor assumes no liability for damages caused by conditions beyond the Contractor's control. The Contractor shall have no liability for any defects in materials provided by others and shall have no liability for any damages of any kind beyond ninety (90) days following the completion of any Services or Additional Work (as applicable). IN NO EVENT SHALL THE CONTRACTOR OR ITS SUBSIDIARIES, AFFILIATES, SHAREHOLDERS, DIRECTORS, OFFICERS, AGENTS, SERVANTS, SUBCONTRACTORS, OR EMPLOYEES BE LIABLE UNDER THIS AGREEMENT FOR INDIRECT, CONSEQUENTIAL, SPECIAL, INCIDENTAL, STATUTORY, PUNITIVE, OR EXEMPLARY DAMAGES, INCLUDING, WITHOUT LIMITATION, LOST PROFITS, LOSS OF TIME, SHUTDOWN OR SLOWDOWN COSTS, LOSS OF BUSINESS OPPORTUNITIES, DAMAGE TO GOODWILL OR REPUTATION, OR OTHER ECONOMIC LOSS, REGARDLESS OF WHETHER SUCH LIABILITY IS BASED ON BREACH OF CONTRACT, TORT, STRICT LIABILITY OR OTHERWISE, AND EVEN IF ADVISED OF THE POSSIBILITY OF SUCH DAMAGES OR SUCH DAMAGES COULD HAVE BEEN REASONABLY FORESEEN.

- 6. Catastrophic or Natural Events: Work schedules may be interrupted by weather conditions to the point that scheduled activities, i.e., planting, pruning, edging, etc., may be temporarily halted, with no liability to the Contractor. Acceptable horticultural practices call for minimal pruning of freeze-damaged material until the threat of future freezes has passed. Special clean-ups and/or pruning due to storms, freezes, human-initiated events by other than the Contractor, or other Acts of God are not included and will require extra charge based on time, material, and disposal fees as per the fee and costs lists included herein. If a catastrophic or manmade event were to occur and all or part of the property become unmaintainable as this Agreement outlines, all services for the Association/Owner and the appropriate compensation to the Contractor (as determined by the Contractor in good faith) will be suspended until such time they can be resumed. If only part of the property were damaged, the contract payments and services provided would be prorated accordingly by the Contractor in good faith. Work schedules may also be halted or interrupted as a result of government orders or recommendations, including, without any limitation, government orders and recommendations related to the COVID-19 pandemic, all without liability to the Contractor.
- 7. Severability and Waiver: If any section, subsection, sentence, clause, phrase, or word of this Contract be and is, for any other reason held or declared by a court of competent jurisdiction to be inoperative or void, such holdings shall not affect the remaining portions of this agreement. It shall be construed to have been the intent of the parties hereto to have agreed without such inoperative or invalid part being contained herein so that the remainder of this contract, after exclusion of such inoperative or invalid part, shall be deemed and held to be as valid as if such excluded part had never been included herein. The failure of either party hereto to insist, in any one or more instances, upon the performance of any of the terms, covenants, or conditions of this agreement, or to exercise any right herein, shall not be construed as a waiver or relinquishment of such terms, covenant, condition or right as respects further performance. Any provision of this Agreement which by its terms survives termination of this Agreement (for example, without limitation, Sections 6 and 11), shall so survive.
- **8.** Amendments: No change, modification, amendment, or addition of or to this Agreement shall be valid unless in writing and signed by authorized representatives of both parties.
- 9. Choice of Law and Forum; Attorney's Fees: The parties hereby agree that this Agreement, the construction of its terms, and the determination of the rights and duties of the parties hereto shall be governed by and construed in accordance with the laws of the State of Florida and that any action or suit arising out of or relating to this Agreement will be brought solely in any state or federal court located in Hillsborough County, Florida. Both parties hereby submit to the exclusive jurisdiction and venue of any such court. In any such action or suit, in addition to any other relief awarded, the prevailing party shall be entitled to collect from the losing party, the prevailing party's reasonable attorney's fees and costs. THE PARTIES FURTHER AGREE, TO THE EXTENT PERMITTED BY APPLICABLE LAW, TO WAIVE ANY RIGHT TO TRIAL BY JURY WITH RESPECT TO ANY CLAIM, COUNTERCLAIM, OR ACTION ARISING FROM THE TERMS OF THIS AGREEMENT.
- **10.** Liens: Association/Owner's failure to timely pay the amounts due Contractor under this Agreement may result in a claim of lien against the Property under Chapter 713, Florida Statutes.

Ву		Ву	_
	Kody Dafoe		
Date	03/19/2024	Date	
	Westcoast	Berry Bay CDD	
	Suprise Landscape + E100 W	Kannady Plyd Sta 225 a Tampa El 22600 Daga	5 / C

Sunrise Landscape • 5100 W Kennedy Blvd Ste 325 • Tampa, FL 33609 Page 3/3

3B.





Conferdate Jasmine- Low maintince, flowers twice a year. Is a ground cover and slow growing, will take 2-3 years to look like below just needs to build up on its self to fill out.

Dwarf Lantana- beautiful flowers almost year round. Easy to contain where they are no room for them to encroach on any other shrubs, we can mix in any colors we want and they mix and grow together. Many color options to choose from. We can stick with one color range or do many.





Dwarf Green Island Ficus- This would be a good dwarf shrub, only gets 2-4 ft tall over time, flowers white flowers 2 times year, slow growing but looks good, nice waxy leaf.



Fourth Order of Business

4A

MINUTES OF MEETING BERRY BAY COMMUNITY DEVELOPMENT DISTRICT

The regular meeting of the Board of Supervisors of Berry Bay Community Development District was held on Thursday, March 7, 2024, and called to order at 3:24 p.m. at the Offices of Inframark located at 2005 Pan Am Circle, Suite 300, Tampa, FL 33607.

Present and constituting a quorum were:

Carlos de la Ossa	Chairperson
Nicholas Dister	Vice Chairperson
Ryan Motko	Assistant Secretary
Kelly Evans	Assistant Secretary

Angie Grunwald	District Manager
Kathryn Hopkinson	District Counsel
Gary Schwartz	Field Management Services

The following is a summary of the discussions and actions taken.

FIRST ORDER OF BUSINESS

Also, present were:

Call to Order/Roll Call

Ms. Grunwald called the meeting to order, and a quorum was established.

SECOND ORDER OF BUSINESS Public Comment on Agenda Items

There being none, the next order of business followed.

THIRD ORDER OF BUSINESS

A. Authorization for Community Property Manager District Credit Card, \$1,500 Limit

On MOTION by Mr. Motko seconded by Mr. de la Ossa, with all in favor, authorize the on-site manager to obtain a company credit card limit of \$1,500, was approved. 4-0

FOURTH ORDER OF BUSINESS

Consent Agenda

Business Items

- A. Approval of Minutes of the February 1, 2024, Public Hearing & Regular Meeting
- **B.** Consideration of Operation and Maintenance Expenditures January 2024
- C. Acceptance of the Financials and Approval of the Check Register for January 2024

On MOTION by Mr. de la Ossa seconded by Ms. Evans, with all in favor, the Consent Agenda was approved. 4-0

March 7, 2024,

FIFTH ORDER OF BUSINESS

Staff Reports

A. District Counsel

B. District Engineer

There being no reports, the next item followed.

C. District Manager

- i. Community Inspection Report
- ii. Aquatics Report

The Community Inspection Report was presented, a copy of which was included in the

agenda package.

Ms. Grunwald provided the following updates to the Board:

- Landscapers are replacing dead palm trees throughout the community.
- A reminder of town-hall meeting is scheduled for 3/27/2024 at 6:30 pm.
- Towing policy is in place and is working well.
- Sunrise Landscaping recently purchased Westcoast and they are in the process of rebranding.

A discussion ensued regarding change of meeting date for July 4,2024 to July 11, 2024,

due to holiday. The Board agreed to the changes.

On MOTION by Mr. de la Ossa seconded by Ms. Evans, with all in favor, change the meeting date schedule for July 4 to July 11, 2024 due to holiday, was approved. 4-0

SIXTH ORDER OF BUSINESS

Board of Supervisors' Requests and Comments

Mr. Motko requested the silt fence on Pond 2 be removed.

SEVENTH ORDER OF BUSINESS

There being no public comments, the next order of business followed.

SEVENTH ORDER OF BUSINESS

There being no further business,

On MOTION by Mr. de la Ossa seconded by Ms. Evans with all in favor the meeting was adjourned. 4-0

DocuSigned by:

Ungie Grunwald

Angie Grunwald District Manager

DocuSigned by: Carlos de la Ossa

Adjournment

Chairperson/Vice Chairperson

Public Comments

4B

BERRY BAY CDD

Summary of Operations and Maintenance Invoices

Vendor	Invoice/Account Number	Amount	Vendor Total	Comments/Description
Monthly Contract				
AQUATIC WEEDCONTROL	92586	\$2,139.00		WATERWAY SERVICE - FEBRUAURY 2024
BLUE LIFE POOL SERVICE LLC	12708	\$2,000.00		REGULAR POOL SERVICE - OCTOBER 2023
BLUE LIFE POOL SERVICE LLC	13753	\$2,000.00	\$4,000.00	REGULAR POOL SERVICE - FEBRUARY 2024
CHARTER COMMUNICATIONS	3124 013124 ACH	\$72.98		INTERNET - 01/31/24-02/29/24
CITY-WIDE CLEANING LLC	18355	\$330.00		PET STATIONS - DECEMBER 2023
CITY-WIDE CLEANING LLC	18422	\$344.00	\$674.00	PET STATIONS - JANUARY 2024
INFRAMARK LLC	110049	\$4,850.00		DISTRICT INVOICE FEBRUARY 2024
INFRAMARK LLC	110636	\$275.58		DISTRICT SERVICES FEBRUARY 2024
INFRAMARK LLC	111519	\$11,666.68	\$16,792.26	ONSITE SERVICE - 11/2023-02/2024
JNJ CLEANING SERVICES LLC	0340	\$1,246.00		AMENITY CLEANING - FEBRUARY 2024
SUNRISE LANDSCAPE	16282	\$25,446.83		LANDSCAPE MAINT FEBRUARY 2024
Monthly Contract Subtotal		\$50,371.07		
Veriekle Oesteret				
Variable Contract CARLOS DE LA OSSA	CDLO 020124	£200.00		SUPERVISOR FEE - 02/01/24
KELLY ANN EVANS	KE 020124	\$200.00		SUPERVISOR FEE - 02/01/24 SUPERVISOR FEE - 02/01/24
-		\$200.00		
NICHOLAS J. DISTER	ND 020124	\$200.00		SUPERVISOR FEE - 02/01/24
	RM 020124	\$200.00		
STRALEY ROBIN VERICKER	24085	\$3,970.00		GENERAL CONSULTING - PROFESSIONAL SERVICES THRU - 1/31/24
Variable Contract Subtotal		\$4,770.00		
Utilities				
BOCC	7985 022324 ACH	\$213.06		WATER - 01/15/24-02/15/24
TECO	221008992960 021324	\$269.06		ELECTRIC - 01/10/24-02/07/24
TECO	221008993802 021324	\$1,589.23		ELECTRIC - 01/10/24-02/07/24
TECO	3150 021324 ACH	\$666.26		ELECTRIC - 01/10/24-02/07/24
TECO	3334 021324 ACH	\$557.33		ELECTRIC - 01/10/24-02/07/24
TECO	6104 020624 ACH	\$11,102.24	\$14,184.12	BULK BILLING - ELECTRIC - 12/08/23-01/09/24
Utilities Subtotal		\$14,397.18		
Regular Services				
BERRY BAY CDD	02022024-01	\$956.99		SERIES 2021 FY24 TAX DIST ID INT 02/02/2024
BERRY BAY CDD	02072024-01	\$3.064.11		SERIES 2021 FY24 TAX DIST ID 662
BERRY BAY CDD	02122024-01	\$65.001.00	\$69.022.10	SERIES 2023 FY24 DS ASSESSMENT
SPEAREM ENTERPRISES LLC	5955	\$480.00	+,022.10	TRASH/DEBRIS PICKUP
SUNRISE LANDSCAPE	12272R	\$336.00		IRRIGATION SERVICES
SUNRISE LANDSCAPE	12273R	\$913.83		IRRIGATION SERVICES

BERRY BAY CDD

Summary of Operations and Maintenance Invoices

Vendor	Invoice/Account Number	Amount	Vendor Total	Comments/Description
SUNRISE LANDSCAPE	12274R	\$520.00		IRRIGATION SERVICES
SUNRISE LANDSCAPE	12275R	\$2,093.30		IRRIGATION SERVICES
SUNRISE LANDSCAPE	12276R	\$579.00		IRRIGATION SERVICES
SUNRISE LANDSCAPE	13326R	\$1,279.50		IRRIGATION SERVICES
SUNRISE LANDSCAPE	13327R	\$859.50		IRRIGATION SERVICES
SUNRISE LANDSCAPE	13328R	\$890.40		IRRIGATION SERVICES
SUNRISE LANDSCAPE	16255	\$478.22		IRRIGATION - CONTROLLER A - ZONE 85
SUNRISE LANDSCAPE	16704	\$700.75	\$8,650.50	IRRIGATION SYSTEM
Regular Services Subtotal		\$78,152.60		
Additional Services				
BLUE LIFE POOL SERVICE LLC	13930	\$285.00		GUTTER INSTALLATION / LABOR
COLWILL ENGINEERING TECHNOLOGIES INC	1200	\$625.00		REPLACED FAULTY LOCK
CORLIN SERVICES LLC	0000130	\$425.00		PRESSURE WASHING
INFRAMARK LLC	110832	\$3,000.00		WORK ORDER - SIGNS
SPEAREM ENTERPRISES LLC	5962	\$200.00		GATE REPAIR - BBALL CT. HOOP
SUNRISE LANDSCAPE	16283	\$745.38		DOG PARK MUHLY GRASSES INSTALLED
Additional Services Subtotal		\$5,280.38		
TOTAL		\$152,971.23		

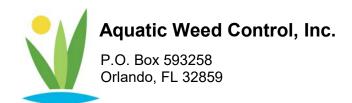
Approved (with any necessary revisions noted):

Signature:

Title (Check one):

[] Chariman [] Vice Chariman [] Assistant Secretary

Invoice



Date	Invoice #
2/1/2024	92586

Phone: 407-859-2020 Fax: 407-859-3275

Bill To

Berry Bay CDD c/o Inframark 2005 Pan Am Circle, Ste 300 Tampa, FL 33607

Customer P.O. No.	Payment Terms	Due Date	
	Net 30	3/2/2024	

Description	Ame	ount
Description Waterway service for (22) ponds for the month this invoice is dated.	Am	2,139.00
Thank you for your business.	Total Payments/Credits	\$2,139.00
	Balance Due	\$2,139.00

BLUE LIFE POOL SERVICE 5108 SWALLOW DR LAND O LAKES, FL 34639 US +1 8135975009 accounts@bluelifepools.com www.bluelifepoolsfl.com

BLUE LIFE

	BAY GHT TIDE LN MA, FL 33598				AY HT TIDE LN A, FL 33598		
INVOICE #	DATE	TOTAL DUE	DUE DAT	E	TERMS	ENCLOS	ED
12708	10/01/2023	\$2,000.00	10/31/20)23	Net 30		

DATE			QTY	RATE	AMOUNT
	CLEANING	REGULAR POOL SERVICE BALANCE DU	E	2,000.00	2,000.00 \$2,000.00

BLUE LIFE POOL SERVICE 5108 SWALLOW DR LAND O LAKES, FL 34639 US +1 8135975009 accounts@bluelifepools.com www.bluelifepoolsfl.com



	BAY GHT TIDE LN IA, FL 33598				AY IT TIDE LN A, FL 33598	
INVOICE #	DATE	TOTAL DUE	DUE DAT	E	TERMS	ENCLOSED
13753	02/01/2024	\$2,000.00	03/02/20)24	Net 30	

DATE		DESCRIPTION	QTY	RATE	AMOUNT
	CLEANING	REGULAR POOL SERVICE	1	2,000.00	2,000.00
		BALANCE DU		\$2,000.00	

Auto Pay Notice



January 31, 2024 Invoice Number: Account Number: Security Code: Service At:

2748863013124 8337 12 029 2748863

5380 NIGHT TIDE LN WIMAUMA FL 33598

Contact Us

Visit us at SpectrumBusiness.net Or, call us at 855-252-0675

Summary Service from 01/31/24 through 02/29/24 details on following pages	
Previous Balance	72.98
Payments Received -Thank You!	-72.98
Remaining Balance	\$0.00
Spectrum Business™ Internet	72.98
Current Charges	\$72.98
YOUR AUTO PAY WILL BE PROCESSED 02/18/24	
Total Due by Auto Pay	\$72.98

NEWS AND INFORMATION

IMPORTANT BILLING UPDATE

At Spectrum Business, we continue to expand our offerings to ensure all customers have products and packages that best meet their needs. While our services have been impacted by rising costs, we work hard on your behalf to keep prices as low as possible.

Effective with your next statement, the following pricing will change:

Spectrum Business WiFi will increase by \$2.01 per month

 Payment Processing Charge of \$5.00 per month will be added*

*As a valued Spectrum Business customer enrolled in Auto Pay, you will receive a credit of \$5.00 per month. As a result, there will be no impact from the Payment Processing Charge.

Stay connected with the best communications solution for your business. To learn about our different voice offerings and how you can earn 1 FREE Mobile Unlimited Line for 1 year, call a Spectrum Business specialist at 1-855-832-0624 today!

Spectrum Business has a variety of entertainment packages. To learn about our offerings and which package is best for your business, call 1-877-509-6345 today!

Thank you for choosing Spectrum Business.

We appreciate your prompt payment and value you as a customer.

Auto Pay. Thank you for signing up for auto pay. Please note your payment may be drafted and posted to your Spectrum Business account the day after your transaction is scheduled to be processed by your bank.



eceive FEB 05

Invoice Number: 2748863013124 Service At:

BERRY BAY CDD

January 31, 2024

Account Number: 8337 12 029 2748863 5380 NIGHT TIDE LN WIMAUMA FL 33598

Total Due by Auto Pay

\$72.98

4145 S. FALKENBURG RD RIVERVIEW FL 33578-8652 8633 2390 NO RP 31 02012024 NNNNNNN 01 000167 0001

BERRY BAY CDD 2005 PAN AM CIR STE 300 TAMPA FL 33607-6008

CHARTER COMMUNICATIONS PO 80X 7186 PASADENA CA 91109-7186 Page 4 of 4

January 31, 2024

Invoice Number: Account Number: Security Code:

BERRY BAY CDD 2748863013124 8337 12 029 2748863

Charge Details		
Previous Balance		72.98
EFT Payment	01/18	-72.98
Remaining Balance		\$0.00

Payments received after 01/31/24 will appear on your next bill. Service from 01/31/24 through 02/29/24

Spectrum Business™ Internet	
Security Suite	0.00
Domain Name	0.00
Vanity Email	0.00
Spectrum Business Internet	129.99
Promotional Discount	-65.00
Business WiFi	7.99
	\$72.98
Spectrum Business™ Internet Total	\$72.98
Current Charges	\$72.98
Total Due by Auto Pay	\$72.98

Billing Information

Tax and Fees - This statement reflects the current taxes and fees for your area (including sales, excise, user taxes, etc.). These taxes and fees may change without notice. Visit spectrum.net/taxesandfees for more information.

Spectrum Terms and Conditions of Service – In accordance with the Spectrum Business Services Agreement, Spectrum services are billed on a monthly basis. Spectrum does not provide credits for monthly subscription services that are cancelled prior to the end of the current billing month.

Terms & Conditions - Spectrum's detailed standard terms and conditions for service are located at spectrum.com/policies. Agenda Page 24



Contact Us

Visit us at SpectrumBusiness.net Or, call us at **855-252-0675**

8633 2390 NO RP 31 02012024 NNNNNNN 01 000167 0001

Notice - Nonpayment of any portion of your cable television, high-speed data, and/or Digital Phone service could result in disconnection of any of your Spectrum provided services.

Authorization to Convert your Check to an Electronic Funds Transfer Debit - If your check is returned, you expressly authorize your bank account to be electronically debited for the amount of the check plus any applicable fees. The use of a check for payment is your acknowledgment and acceptance of this policy and its terms and conditions.

Billing Practices - Spectrum Business mails monthly, itemized invoices for all monthly services in advance. A full payment is required on or before the due date indicated on this invoice. Payments made after the indicated due date may result in a late payment processing charge. Failure to pay could result in the disconnection of all your Spectrum Business service(s). Disconnection of Business Voice service may also result in the loss of your phone number.

Changing Business Locations - Please contact Spectrum Business before moving your Business Voice modem to a new address. To establish service at your new location or return equipment, please contact Spectrum Business at least twenty-one (21) business days prior to your move.

Past Due Fee / Late Fee Reminder - A late fee will be assessed for past due charges for service.

Complaint Procedures: If you disagree with your charges, you need to register a complaint no later than 60 days after the due date on your bill statement.

Local Spectrum Store: 12970 S US Hwy 301, Suite 105, Riverview FL 33579 Store Hours: Mon thru Sat - 10:00am to 8:00pm; Sun - 12:00pm to 5:00pm

Local Spectrum Store: 872 Brandon Town Center Mall, Brandon FL 33511 Store Hours: Mon thru Sat - 10:00am to 8:00pm and Sun - 12:00pm to 5:00pm

Sign up for Paperless Billing. It's easy, convenient and secure.

For questions or concerns, please call 1-866-519-1263

Get your statement as soon as it's available. Instead of receiving a paper bill through the mail, sign up for paperless billing. It's easy – enroll in paperless billing visit SpectrumBusiness.net. It's convenient – you can access your statement through SpectrumBusiness.net. It's secure – we deliver securely to your SpectrumBusiness.net account and only you can access through a secure sign-in process.

Each month, you'll receive a paperless e-bill that you pay online with your choice of payment options.





2		000		0 0 0		Agenc V V		e 200 /
IO . 18422		 0		X	-	220	r	ß
INVOICE NO.	DATE:					Sub Total	Тах	Total
City-Wide Cleaning LLC P.O. Box 262142 Tampa, FL 33685 (813) 624-4479	TO: Dery Bry COD Such Jee An Cult	Munthle Street	Bury Bry COD	Det Station Pull				



INVOICE

BILL TO BILL TO C2278 C2278 COmmunity Development C2278 PO#	est Grand Parkway North		
BILL TO CUSTOMER ID C2278 C2278 PO# an Am Cir Ste 300 FL 33607-6008	uite 100 aty, TX 77449	INVOICE#	
BILL TO C2278 C2278 PO# An Am Cir Ste 300 FL 33607-6008		#110049	
ay Community Development C2278 PO# An Am Cir Ste 300 FL 33607-6008		CUSTOMER ID	
an Am Cir Ste 300 FL 33607-6008		C2278	
an Am Cir Ste 300 FL 33607-6008	· · ·		
FL 33607-6008		PO#	
	Pan Am Cir Ste 300		
States	FL 33607-6008		
	States		

Services provided for the Month of: February 2024

DESCRIPTION	QTY	UOM	RATE	MARKUP	AMOUNT
Dissemination Services	1	Ea	350.00		350.00
District Management	1	Ea	3,000.00		3,000.00
Website Maintenance / Admin	1	Ea	125.00		125.00
Field Management	1	Ea	1,000.00		1,000.00
Accounting Services	1	Ea	375.00		375.00
Subtotal					4,850.00

Subtotal	\$4,850.00
Тах	\$0.00
Total Due	\$4,850.00

Remit To : Inframark LLC, PO BOX 733778, Dallas, Texas, 75373-3778

To pay by Credit Card, please contact us at 281-578-4299, 9:00am - 5:30pm EST, Monday – Friday. A surcharge fee may apply.

To pay via ACH or Wire, please refer to our banking information below: Account Name: INFRAMARK, LLC ACH - Bank Routing Number: 111000614 / Account Number: 912593196 Wire - Bank Routing Number: 021000021 / SWIFT Code: CHASUS33 / Account Number: 912593196

Please include the Customer ID and the Invoice Number on your form of payment.

INVOICE



..

02 West Grand Parkway North		
Suite 100 Katy, TX 77449	INVOICE#	
	#110636	
	CUSTOMER ID	
BILL TO	C2278	
Bay Community Development	PO#	
ict Pan Am Cir Ste 300	10#	
FL 33607-6008		
States		

Services provided for the Month of: February 2024

DESCRIPTION	QTY	UOM	RATE	MARKUP	AMOUNT
B/W Copies	1	Ea	0.15		0.15
Postage	10	Ea	0.63		6.31
Angie Grunwald- 1-5-24 Amazon Charges \$175.67 (Total includes \$28.70 refund) 1-1-24 The Home Depot \$21.47, 1-4-24 Celebration Hardware \$71.98.	1	Ea	269.12		269.12

Subtotal

\$275.58	Subtotal
\$0.00	Тах
\$275.58	Total Due

275.58

Remit To : Inframark LLC, PO BOX 733778, Dallas, Texas, 75373-3778

To pay by Credit Card, please contact us at 281-578-4299, 9:00am - 5:30pm EST, Monday - Friday. A surcharge fee may apply.

To pay via ACH or Wire, please refer to our banking information below: Account Name: INFRAMARK, LLC ACH - Bank Routing Number: 111000614 / Account Number: 912593196 Wire - Bank Routing Number: 021000021 / SWIFT Code: CHASUS33 / Account Number: 912593196

Please include the Customer ID and the Invoice Number on your form of payment.

INVOICE

DUE DATE

3/31/2024



Suite 100

Katy, TX 77449

2002 West Grand Parkway North INVOICE# DATE #111519 3/1/2024 **CUSTOMER ID NET TERMS BILL TO** Net 30 C2278

PO#

Berry Bay Community Development District 2005 Pan Am Cir Ste 300 Tampa FL 33607-6008 United States

Services provided for the Month of: March 2024

DESCRIPTION	QTY	UOM	RATE	MARKUP	AMOUNT
On-site staff- November 2023	1	Ea	2,916.67		2,916.67
On-site staff - December 2023	1	Ea	2,916.67		2,916.67
On-site staff- January 2024	1	Ea	2,916.67		2,916.67
On-site staff- February 2024	1	Ea	2,916.67		2,916.67
Subtotal					11,666.68

\$11,666.68	Subtotal
\$0.00	Тах
\$11,666.68	Total Due

Remit To : Inframark LLC, PO BOX 733778, Dallas, Texas, 75373-3778

To pay by Credit Card, please contact us at 281-578-4299, 9:00am - 5:30pm EST, Monday - Friday. A surcharge fee may apply.

To pay via ACH or Wire, please refer to our banking information below: Account Name: INFRAMARK, LLC ACH - Bank Routing Number: 111000614 / Account Number: 912593196 Wire - Bank Routing Number: 021000021 / SWIFT Code: CHASUS33 / Account Number: 912593196

Please include the Customer ID and the Invoice Number on your form of payment.

INVOICE

JNJ Amenity Services LLC 7804 Davie Ray Dr Zephyrhills, FL 33540 services@jnjcleanservices.com +1 (813) 781-8999



Berry Bay CDD c/o Inframark

Bill to

Berry Bay CDD c/o Inframark 2005 Pan Am Circle Suite 300 Tampa, Florida 33607 UNITED STATES

Invoice details

Invoice no.: 0340 Invoice date: 02/26/2024 Due date: 03/15/2024

# Date	Product or service	SKU	Qty	Rate	Amount
1.	Restrooms		2	\$263.00	\$526.00
	Clean and sanitize 8 toilets, 2 urinals, and 6 sink hand soap and trash bags.	s. Sweep and/or mop floors. Su	pply all toile	t paper, paper	towels,
2.	Pool Deck		1	\$150.00	\$150.00
	Rearrange pool chairs and/or tables. Wipe table around pool deck.	es as needed. Close umbrellas w	hen not in u	se. Pick up any	trash
3.	Trash		9	\$30.00	\$270.00
	Remove and replace 9 large trash bags. **trash tennis court, inside of bathrooms and on pool	-	kids park, do	g park, basketk	oall court,
4.	Kitchen		1	\$150.00	\$150.00
	Wipe down all counters, sink and refrigerator o	on the outside. Sweep and/or mo	op floors.		
5.	Pavilion area			\$150.00	\$150.00
	Disinfect tables and chairs. Pick up any trash su	rrounding pavilion.			
		Total		\$	1,246.00
Ways to	о рау				-

Tay VISA 🚺 DISCUPE 🔣 BANK

Note to customer

Amenity cleaning services for Berry Bay CDD - Feb 2024.



5100 W Kennedy Blvd Ste 325 Tampa, FL 33609

Bill To
Berry Bay CDD
Berry Bay CDD
2005 Pan Am Circle
Suite 300
Tampa, FL 33607

Agenda Page 32

Invoice 16282

PO#	Date
	02/08/2024
Sales Rep	Terms
Tom Bryant	Net 30

Property Address	
Berry Bay CDD	
4982 Eagle Rock Dr	
Wimauma, FL 33598	

ltem	Qty / UOM	Rate	Ext. Price	Amount
#5576 - Landscape Maintenance Agreement February 2024				\$25,446.83

Proposal see pictures on visit note

Total	\$25,446.83
Credits/Payments	(\$0.00)
Balance Due	\$25,446.83

MEETING DATE: February 01, 2024CDLO 020124DMS:Angie Grunwald

SUPERVISORS	CHECK IF IN ATTENDANCE	STATUS	PAYMENT AMOUNT
Carlos de la Ossa		Salary Accepted	\$200.00
Ryan Motko		Salary Accepted	\$200.00
Nick Dister		Salary Accepted	\$200.00
Kelly Evans		Salary Accepted	\$200.00
Chloe Firebaugh		Salary Waived	\$0.00

KE 020124

MEETING DATE: February 01, 2024 DMS: Angie Grunwald

SUPERVISORS	CHECK IF IN ATTENDANCE	STATUS	PAYMENT AMOUNT
Carlos de la Ossa		Salary Accepted	\$200.00
Ryan Motko		Salary Accepted	\$200.00
Nick Dister		Salary Accepted	\$200.00
Kelly Evans		Salary Accepted	\$200.00
Chloe Firebaugh	\checkmark	Salary Waived	\$0.00

MEETIN	NG DATE: <u>February 01, 2024</u>
DMS:	Angie Grunwald

ND 020124

SUPERVISORS	CHECK IF IN ATTENDANCE	STATUS	PAYMENT AMOUNT
Carlos de la Ossa		Salary Accepted	\$200.00
Ryan Motko		Salary Accepted	\$200.00
Nick Dister	\checkmark	Salary Accepted	\$200.00
Kelly Evans		Salary Accepted	\$200.00
Chloe Firebaugh	\checkmark	Salary Waived	\$0.00

MEETING DATE: February 01, 2024 DMS: Angie Grunwald

RM 020124

SUPERVISORS	CHECK IF IN ATTENDANCE	STATUS	PAYMENT AMOUNT
Carlos de la Ossa		Salary Accepted	\$200.00
Ryan Motko		Salary Accepted	\$200.00
Nick Dister		Salary Accepted	\$200.00
Kelly Evans		Salary Accepted	\$200.00
Chloe Firebaugh		Salary Waived	\$0.00

Straley Robin Vericker

Tampa, FL 33606 Telephone (813) 223-9400 Federal Tax Id. - 20-1778458

Berry Bay Community Development District c/o Inframark 2005 Pan Am Circle, Ste 300	February 07, Client: Matter: Invoice #:	2024 001543 000001 24085
Tampa, FL 33607		
	Page:	1

RE: General

For Professional Services Rendered Through January 31, 2024

SERVICES

Date	Person	Description of Services	Hours	Amount
12/12/2023	KCH	PREPARE TOWING AGREEMENT WITH DIXIE WRECKER; PREPARE TOWING POLICY AND RESOLUTION FOR SAME.	3.5	\$1,137.50
12/13/2023	KCH	REVIEW FENCE INSTALL DENIAL FOR 5063 BROMELIAD AVENUE; REVIEW ASSOCIATED PLATS.	0.9	\$292.50
12/14/2023	КСН	FINAL REVIEW OF PLATS FOR 5063 BROMELIAD AVENUE AND ASSOCIATED REQUEST FOR FENCE INSTALL; SEND OPINION TO ANGIE GRUNWALD VIA EMAIL.	1.0	\$325.00
12/19/2023	JMV	REVIEW COMMUNICATION FROM A. GRUNWALD RE: CDD CLUBHOUSE RENTAL POLICIES; DRAFT EMAIL TO A. GRUNWALD.	0.3	\$112.50
12/20/2023	JMV	REVIEW COMMUNICATION FROM A. GRUNWALD; REVIEW CDD AMENITY POLICIES; DRAFT EMAIL TO A. GRUNWALD.	0.7	\$262.50
12/20/2023	WAS	COMMUNICATIONS WITH DISTRICT MANAGER REGARDING CEASE AND DESIST LETTER.	0.2	\$65.00
1/2/2024	LB	PREPARE DRAFT RESOLUTION RE SAME; PREPARE DRAFT PUBLICATION AD FOR PUBLIC HEARING ON PARKING AND TOWING POLICY; PREPARE CORRESPONDENCE TO DISTRICT MANAGER RE RESOLUTION AND PUBLICATION AD.	1.2	\$210.00
1/2/2024	KCH	PREPARE RESOLUTION FOR PARKING AND TOWING POLICY; PREPARE PARKING AND TOWING POLICY; PREPARE AGREEMENT WITH TOWING COMPANY.	1.5	\$487.50
1/3/2024	JMV	REVIEW AGENDA PACKET AND PREPARE FOR CDD BOARD MEETING.	0.3	\$112.50

Februegyn@Z Client: Matter: Invoice #:	P2992%8 001543 000001 24085
Page:	2

SERVICES

Date	Person	Description of Services	Hours	Amount
1/3/2024	KCH	REVIEW BOS MEETING AGENDA AND ATTACHMENTS.	0.3	\$97.50
1/4/2024	JMV	PREPARE FOR AND ATTEND CDD BOARD MEETING.	0.4	\$150.00
1/4/2024	КСН	PREPARE FOR AND ATTEND BOS MEETING.	0.4	\$130.00
1/8/2024	LB	PREPARE DRAFT QUARTERLY REPORT FOR PERIOD ENDED DECEMBER 31, 2023.	0.3	\$52.50
1/28/2024	JMV	PREPARE QUARTERLY DISTRICT COUNSEL REPORT FOR CDD DISSEMINATION AGENT.	0.3	\$112.50
1/31/2024	KCH	REVIEW APPEAL COMMUNICATIONS FROM 5063 BROMELIAD AVENUE; REVIEW ASSOCIATED PLATS.	1.0	\$325.00
1/31/2024	KCH	REVIEW AGENDA AND PREP FOR BOS MEETING.	0.3	\$97.50
		Total Professional Services	12.6	\$3,970.00
		Total Services Total Disbursements Total Current Charges Previous Balance <i>Less Payments</i>	\$3,970.00 \$0.00	\$3,970.00 \$5,912.42 <i>(\$5,912.42)</i>
		PAY THIS AMOUNT		\$3,970.00

Please Include Invoice Number on all Correspondence

		CUSTOMER NA					
		BERRY BAY C	DD	13!	56327985 0	02/23/2024 03	<i>¥</i> ٦5/2024
EST. 1834	Service Address	: 5380 NIGHT TIDI	E LN				3/13/2024
lillsborough ounty Florida	S-Page 1 of 1						
METER NUMBER	PREVIOUS DATE	PREVIOUS READ	PRESENT DATE	PRESENT READ	CONSUMPTION	I READ TYPE	METER DESCRIPTION
701329402	01/15/2024	465947	02/15/2024	479099	13152 GAL	ESTIMATED	WATER
Service Address (Customer Service	Charge		\$5.63	Previous Ba		<u>5</u>	\$196.25
Purchase Water Pa	ass-Thru		\$39.72	Net Paymer	nts - Thank You		\$-196.25
Water Base Charg			\$19.54	Total Accourt	nt Charges		\$213.06
Water Usage Char			\$20.79	AMOUNT D	DUE		\$213.06
Sewer Base Charg Sewer Usage Char	•		\$47.28 \$80.10				
Sewer Usage Una	ge		φου.το		Importar	nt Message	
				This accoun	t has ACH payment n	method	
					est Florida Water Mar		
					ter Shortage Order ef pe watering to one da	,	, u







ELECTRONIC PAYMENTS BY CHECK OR

Automated Payment Line: (813) 276 8526 Internet Payments: HCFLGov.net/WaterBill Additional Information: HCFLGov.net/Water



THANK YOU!

day on HCFLGov.net/WaterRestrictions or call (813) 275-7094.

Դիկլինիսնդիդնկիկներինինը հետևերինինը ն

BERRY BAY CDD 2005 PAN AM CIR STE 300 TAMPA FL 33607-6008

938 8

DUE DATE	03/15/2024
AMOUNT DUE	\$213.06
AMOUNT PAID	

Agenda Page 40



BERRY BAY COMMUNITY DEVELOPMENT DISTRICT

BERRY GROVE BLVD PH2 VILLAGE F WIMAUMA, FL 33598

Statement	Date:	February	13,	2024
oracemente	P.0.444	r cor dur y	101	

Amount Due:	\$269.06
Due Date: Ma	rch 05, 2024
Account #: 221	1008992960

Account Summarv

Previous Amount Due	\$0.00
Payment(s) Received Since Last Statement	\$0.00

Amount Due by March 05, 2024

Amount not paid by due date may be assessed a late payment charge and an additional deposit.



\$269.06

Scan here to view your account online.

An audit you can look forward to.

Schedule a FREE energy audit and one of our certified auditors will

TampaElectric.com/BizSave

Learn about your newly redesigned bill and get deeper insights about your usage by visiting TECOaccount.com



To ensure prompt credit, please return stub portion of this bill with your payment.

Account #: 221008992960 Due Date: March 05, 2024



Go Paperless, Go Green! Visit TampaElectric.com/Paperless to enroll now.

BERRY BAY COMMUNITY DEVELOPMENT DISTRICT

2005 PAN AM CIR, STE 300 TAMPA, FL 33607-6008



Mail payment to: **TECO** P.O. BOX 31318 TAMPA, FL 33631-3318

Make check payable to: TECO Please write your account number on the memo line of your check.

630396501951221008992960000000269067

Page 2 of 3



Service Period: Jan 10, 2024 - Feb 07, 2024

Charge Details

Service For: BERRY GROVE BLVD PH2 VILLAGE F WIMAUMA, FL 33598

Rate Schedule: Lighting Service

	Florida Gross Receipt Tax State Tax		\$0.29 \$18.87
	Storm Surcharge	101 kWh @ \$0.00074/kWh	\$0.07
(Clean Energy Transition Mechanism	101 kWh @ \$0.00036/kWh	\$0.04
5	Storm Protection Charge	101 kWh @ \$0.03877/kWh	\$3.92
L	ighting Fuel Charge	101 kWh @ \$0.03806/kWh	\$3.84
Ł	ighting Pole / Wire	22 Poles	\$150.39
F	Fixture & Maintenance Charge	22 Fixtures	\$88.20
	_ighting Energy Charge	101 kWh @ \$0.03406/kWh	\$3.44
- L	_ighting Service Items LS-1 (Bright	Choices) for 29 days	

Total Current Month's Charges

\$269.06

Account #: 221008992960 Statement Date: February 13, 2024 Charges Due: March 05, 2024

Important Messages

Removing Your Envelope. We've noticed that you have been paying your bill electronically lately. To help cut down on clutter and waste, we are no longer including a remittance envelope with your bill. Should you want to mail in your payment, you can request a payment envelope by calling 813-223-0800 or simply use a regular envelope and address it to TECO P.O. Box 31318, Tampa, Florida 33631-3318.

We continue to add more solar to our fuel mix

Tampa Electric has reduced its use of coal by 94% over the past 20 years and has cut its carbon footprint in half. This is all made possible through investments in technology that help us use more solar and cleaner, domestically produced natural gas to produce electricity. Today, Tampa Electric is the state's top producer of solar energy per customer. From 2017 to 2023, Tampa Electric's solar generation has saved our customers approximately \$200 million in fuel costs. Our diverse fuel mix for the 12 months ending Dec. 2023 includes Natural Gas 81%, Purchased Power 8%, Solar 8% and Coal 3%.

For more information about your bill and understanding your charges, please visit TampaElectric.com

Ways To Pay Your Bill

10	Bank Draft	8	In-Person	Mail A Check	
-	Visit TECOaccount.com for		Find list of	Payments:	
	free recurring or one time		Payment Agents at	TECO	
	payments via checking or		TampaElectric.com	P.O. Box 31318	
	savings account.			Tampa, FL 33631-3318	
				Mail your payment in	
A	Credit or Debit Card		Phone	the enclosed envelope.	
	Pay by credit Card	9	Toll Free:	All Other	
	using KUBRA EZ-Pay		866-689-6469	Correspondences:	
	at TECOaccount.com.			Tampa Electric	
	Convenience fee will			P.O. Box 111	
	be charged.			Tampa, FL 33601-0111	

Contact Us

Online: TampaElectric.com Phone: Commercial Customer Care: 866-832-6249 Residential Customer Care: 813-223-0800 (Hillsborough) 863-299-0800 (Polk County) 888-223-0800 (All Other Counties) Hearing Impaired/TTY: 7-1-1 Power Outage: 877-588-1010 Energy-Saving Programs: 813-275-3909

Please Note: If you choose to pay your bill at a location not listed on our website or provided by Tampa Electric, you are paying someone who is not authorized to act as a payment agent at Tampa Electric. You bear the risk that this unauthorized party will relay the payment to Tampa Electric and do so in a timely fashion. Tampa Electric is not responsible for payments made to unauthorized agents, including their failure to deliver or timely deliver the payment to us. Such failures may result in late payment charges to your account or service disconnection.

Agenda Page 42



BERRY BAY COMMUNITY DEVELOPMENT DISTRICT

BERRY BAY PH 3 JUNIPER COVE WIMAUMA, FL 33598

Past Due - Pay Immediately

Account Summarv

Previous Amount Due	\$1,237.47
Payment(s) Received Since Last Statement	\$0.00
Past Due – Pay Immediately	\$1,237.47
Current Month's Charges - Pay by March 05, 2024	\$1,589.23

Amount not paid by due date may be assessed a late payment charge and an additional deposit.

Statement Date: February 13, 2024

Amount Due:	\$2,826.70
Due Date:	March 05, 2024
Account #:	221008993802



Scan here to view your account online.

An audit you can look forward to.

one of our certified auditors will

TampaElectric.com/BizSave

Learn about your newly redesigned bill and get deeper insights about your usage by visiting TECOaccount.com



Pay your bill online at TampaElectric.com

See reverse side of your paystub for more ways to pay.

Go Paperless, Go Green! Visit TampaElectric.com/Paperless to enroll now.

BERRY BAY COMMUNITY DEVELOPMENT DISTRICT

2005 PAN AM CIR, STE 300 TAMPA, FL 33607-6008

Mail payment to: TECO P.O. BOX 31318 TAMPA, FL 33631-3318

Make check payable to: TECO Please write your account number on the memo line of your check.

6303965019522210089938020000002826709

Amount Due: \$2,826.70

Account #: 221008993802

Due Date: March 05, 2024

Payment Amount: \$_

630396501952

To ensure prompt credit, please return stub portion of this bill with your payment.

Past Due ~ \$1,237.47 Current - \$1,589.23

Page 2 of 3



Service Period: Jan 10, 2024 - Feb 07, 2024

Charge Details

\$22.43 \$22.84 \$0.2 \$0.44 \$1.69 \$110.18
\$22.84 \$0.2 \$0.4
\$22.84 \$0.2
\$22.84
\$22.4
\$877.9
\$514.9
\$20.00

Service For:

WIMAUMA, FL 33598

BERRY BAY PH 3 JUNIPER COVE

Rate Schedule: Lighting Service

Other Fees and Charges	
Lighting Late Payment Fee	\$18.56
Total Other Fees and Charges	\$18.56

Total Current Month's Charges

\$1,589.23

Account #: 221008993802 Statement Date: February 13, 2024 Charges Due: March 05, 2024

Important Messages

Removing Your Envelope. We've noticed that you have been paying your bill electronically lately. To help cut down on clutter and waste, we are no longer including a remittance envelope with your bill. Should you want to mail in your payment, you can request a payment envelope by calling 813-223-0800 or simply use a regular envelope and address it to TECO P.O. Box 31318, Tampa, Florida 33631-3318.

We continue to add more solar to our fuel mix

Tampa Electric has reduced its use of coal by 94% over the past 20 years and has cut its carbon footprint in half. This is all made possible through investments in technology that help us use more solar and cleaner, domestically produced natural gas to produce electricity. Today, Tampa Electric is the state's top producer of solar energy per customer. From 2017 to 2023, Tampa Electric's solar generation has saved our customers approximately \$200 million in fuel costs. Our diverse fuel mix for the 12 months ending Dec. 2023 includes Natural Gas 81%, Purchased Power 8%, Solar 8% and Coal 3%.

For more information about your bill and understanding your charges, please visit TampaElectric.com

Ways To Pay Your Bill

Di	Bank Draft	8	In-Person	3	Mail A Check	Online: Tampal
	Visit TECOaccount.com for		Find list of	1	Payments:	Phone:
	free recurring or one time		Payment Agents at		TECO	Comme
	payments via checking or		TampaElectric.com		P.O. Box 31318	866-83
	savings account.				Tampa, FL 33631-3318	Reside
					Mail your payment in	813-223
A	Credit or Debit Card	2	Phone		the enclosed envelope.	863-29
	Pay by credit Card		Toll Free:		All Other	888-22
	using KUBRA EZ-Pay		866-689-6469		Correspondences:	
	at TECOaccount.com.				Tampa Electric	
	Convenience fee will				P.O. Box 111	
	be charged.				Tampa, FL 33601-0111	

Contact Us

Online: TampaElectric.com Phone: Commercial Customer Care: 866-832-6249 Residential Customer Care: 813-223-0800 (Hillsborough) 863-299-0800 (Polk County) 888-223-0800 (All Other Counties) Hearing Impaired/TTY: 7-1-1 Power Outage: 877-588-1010 Energy-Saving Programs: 813-275-3909

Please Note: If you choose to pay your bill at a location not listed on our website or provided by Tampa Electric, you are paying someone who is not authorized to act as a payment agent at Tampa Electric. You bear the risk that this unauthorized party will relay the payment to Tampa Electric and do so in a timely fashion. Tampa Electric is not responsible for payments made to unauthorized agents, including their failure to deliver or timely deliver the payment to us. Such failures may result in late payment charges to your account or service disconnection.

Agenda Page 44



BERRY BAY COMMUNITY DEVELOPMENT DISTRICT

5380 NIGHT TIDE LN WIMAUMA, FL 33598

DO NOT PAY. Your account will be drafted on March 05, 2024

Account Summary

Amount Due by March 05, 2024	\$666.26
Current Month's Charges	\$666.26
Payment(s) Received Since Last Statement	-\$688.29
Previous Amount Due	\$688.29

Amount not paid by due date may be assessed a late payment charge and an additional deposit.



Statement Date: February 13, 2024

Your Energy Insight



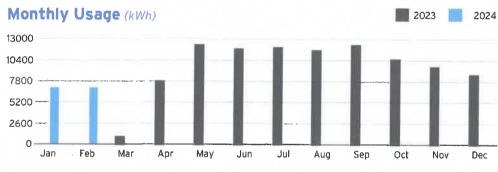
Your average daily kWh used was 13.68% higher than it was in your previous period.



Scan here to view your account online.

An audit you can look forward to.

TampaElectric.com/BizSave



Learn about your newly redesigned bill and get deeper insights about your usage by visiting TECOaccount.com

TAMPA ELECTRIC AN EMERA COMPANY

Pay your bill online at TampaElectric.com

See reverse side of your paystub for more ways to pay.

Go Paperless, Go Green! Visit TampaElectric.com/Paperless to enroll now.

BERRY BAY COMMUNITY DEVELOPMENT DISTRICT

2005 PAN AM CIR, STE 300 TAMPA, FL 33607-6008



Your account will be

drafted on March 05, 2024

Account #: 221008893150

Mail payment to: TECO P.O. BOX 31318 TAMPA, FL 33631-3318

To ensure prompt credit, please return stub portion of this bill with your payment.

Make check payable to: TECO Please write your account number on the memo line of your check.

Page 2 of 4



Service For: 5380 NIGHT TIDE LN WIMAUMA, FL 33598 Account #: 221008893150 Statement Date: February 13, 2024 Charges Due: March 05, 2024

Meter Read

Service Period: Jan 10, 2024 - Feb 07, 2024

Rate Schedule: General Service Demand - Standard

Meter Number	Read Date	Current Reading	Previous Reading	=	Total Used	Multiplier	Billing Period
1000758597	02/07/2024	11,195	4,196		6,999 kWh	1	29 Days
1000758597	02/07/2024	17.47	0		17.47 kW	1	29 Days

Charge Details

	Electric Service Cost		\$666.26
	Florida Gross Receipt Tax		\$16.66
	Storm Surcharge	6,999 kWh @ \$0.00052/kWh	\$3.64
	Clean Energy Transition Mechanism	17 kW @ \$1.12000/kW	\$19.04
	Environmental Cost Recovery	6,999 kWh @ \$0.00081/kWh	\$5.67
	Energy Conservation Charge	17 kW @ \$0.73000/kW	\$12.41
	Storm Protection Charge	17 kW @ \$0.72000/kW	\$12.24
	Capacity Charge	17 kW @ \$0.20000/kW	\$3.40
	Fuel Charge	6,999 kWh @ \$0.03843/kWh	\$268.97
	Energy Charge	6,999 kWh @ \$0.00736/kWh	\$51.51
	Billing Demand Charge	17 kW @ \$14.20000/kW	\$241.40
	Daily Basic Service Charge	29 days @ \$1.08000	\$31.32
7	Electric Charges		

Total Current Month's Charges

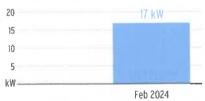
\$666.26





Feb 2024

Billing Demand (kW)



Load Factor



Decreasing the proportion of your electricity utilized at peak will improve your load factor.

For more information about your bill and understanding your charges, please visit TampaElectric.com



Contact Us

Conline: TampaElectric.com Phone: Commercial Customer Care: 866-832-6249 Residential Customer Care: 813-223-0800 (Hillsborough) 863-299-0800 (Polk County) 888-223-0800 (All Other Counties)

Hearing Impaired/TTY: 7-1-1 Power Outage: 877-588-1010 Energy-Saving Programs: 813-275-3909

Please Note: If you choose to pay your bill at a location not listed on our website or provided by Tampa Electric, you are paying someone who is not authorized to act as a payment agent at Tampa Electric. You bear the risk that this unauthorized party will relay the payment to Tampa Electric and do so in a timely fashion. Tampa Electric is not responsible for payments made to unauthorized agents, including their failure to deliver or timely deliver the payment to us. Such failures may result in late payment charges to your account or service disconnection.

Agenda Page 46

Amount Due:

Statement Date: February 13, 2024

Due Date: March 05, 2024

Account #: 221008963334

\$557.33



BERRY BAY COMMUNITY DEVELOPMENT

BERRY GROVE AND MARINE WIMAUMA, FL 33598

00000050-0000529-Page 3 of 22

DO NOT PAY. Your account will be drafted on March 05, 2024

Account Summary

Current Service Period: January 10, 2024 - February 07, 2024			
Previous Amount Due	\$557.33		
Payment(s) Received Since Last Statement	-\$557.33		
Current Month's Charges	\$557.33		
Amount Due by March 05, 2024	\$557.33		

Amount not paid by due date may be assessed a late payment charge and an additional deposit.



Scan here to view vour account online.

An audit you can look forward to.

Schedule a FREE energy audit and one of our certified auditors will identify ways you can save energy and money.

TampaElectric.com/BizSave

Learn about your newly redesigned bill and get deeper insights about your usage by visiting TECOaccount.com



Pay your bill online at TampaElectric.com

See reverse side of your paystub for more ways to pay.

Go Paperless, Go Green! Visit TampaElectric.com/Paperless to enroll now.

BERRY BAY COMMUNITY DEVELOPMENT DISTRICT

2005 PAN AM CIR, STE 300 TAMPA, FL 33607-6008 Received



Payment Amount: \$_

630396501950

Your account will be drafted on March 05, 2024

Account #: 221008963334

Due Date: March 05, 2024

Mail payment to: TECO P.O. BOX 31318 TAMPA, FL 33631-3318

To ensure prompt credit, please return stub portion of this bill with your payment.

Amount no

Make check payable to: TECO Please write your account number on the memo line of your check.



Service Period: Jan 10, 2024 - Feb 07, 2024

Charge Details

Service For: BERRY GROVE AND MARINE WIMAUMA, FL 33598

Rate Schedule: Lighting Service

9	Electric Charges		
-	Lighting Service Items LS-1 (Bright	Choices) for 29 days	
	Lighting Energy Charge	209 kWh @ \$0.03406/kWh	\$7.12
	Fixture & Maintenance Charge	11 Fixtures	\$182.71
	Lighting Pole / Wire	11 Poles	\$311.52
	Lighting Fuel Charge	209 kWh @ \$0.03806/kWh	\$7.95
	Storm Protection Charge	209 kWh @ \$0.03877/kWh	\$8.10
	Clean Energy Transition Mechanism	209 kWh @ \$0.00036/kWh	\$0.08
	Storm Surcharge	209 kWh @ \$0.00074/kWh	\$0.15
	Florida Gross Receipt Tax		\$0.60
	State Tax		\$39.10
	Lighting Charges		\$557.33

Total Current Month's Charges

\$557.33

Account #: 221008963334 Statement Date: February 13, 2024 Charges Due: March 05, 2024

Important Messages

Removing Your Envelope. We've noticed that you have been paying your bill electronically lately. To help cut down on clutter and waste, we are no longer including a remittance envelope with your bill. Should you want to mail in your payment, you can request a payment envelope by calling 813-223-0800 or simply use a regular envelope and address it to TECO P.O. Box 31318, Tampa, Florida 33631-3318.

We continue to add more solar to our fuel mix

Tampa Electric has reduced its use of coal by 94% over the past 20 years and has cut its carbon footprint in half. This is all made possible through investments in technology that help us use more solar and cleaner, domestically produced natural gas to produce electricity. Today, Tampa Electric is the state's top producer of solar energy per customer. From 2017 to 2023, Tampa Electric's solar generation has saved our customers approximately \$200 million in fuel costs. Our diverse fuel mix for the 12 months ending Dec. 2023 includes Natural Gas 81%, Purchased Power 8%, Solar 8% and Coal 3%.

For more information about your bill and understanding your charges, please visit TampaElectric.com

Ways To Pay Your Bill

(🖸)	Bank Draft		In-Person 🛛 🔀	Mail A Check
-	Visit TECOaccount.com for	-	Find list of	Payments:
	free recurring or one time		Payment Agents at	TECO
	payments via checking or		TampaElectric.com	P.O. Box 31318
	savings account.			Tampa, FL 33631-3318
				Mail your payment in
A	Credit or Debit Card		Phone	the enclosed envelope.
	Pay by credit Card		Toll Free:	All Other
	using KUBRA EZ-Pay		866-689-6469	Correspondences:
	at TECOaccount.com.			Tampa Electric
	Convenience fee will			P.O. Box 111
	be charged.			Tampa, FL 33601-0111

Contact Us

Online: TampaElectric.com Phone: Commercial Customer Care: 866-832-6249 Residential Customer Care: 813-223-0800 (Hillsborough) 863-299-0800 (Polk County) 888-223-0800 (All Other Counties)

Hearing Impaired/TTY: 7-1-1 Power Outage: 877-588-1010 Energy-Saving Programs: 813-275-3909

Please Note: If you choose to pay your bill at a location not listed on our website or provided by Tampa Electric, you are paying someone who is not authorized to act as a payment agent at Tampa Electric. You bear the risk that this unauthorized party will relay the payment to Tampa Electric and do so in a timely fashion. Tampa Electric is not responsible for payments made to unauthorized agents, including their failure to deliver or timely deliver the payment to us. Such failures may result in late payment charges to your account or service disconnection.



BERRY BAY COMMUNITY DEVELOPMENT DISTRICT

2005 PAN AM CIR, STE 300 TAMPA, FL 33607-6008

DO NOT PAY. Your account will be drafted on February 20, 2024

Account Summary

Current Month's Charges	\$11,102.24
Credit Balance After Payments and Credits	\$0.00
Payment(s) Received Since Last Statement	-\$11,590.80
Previous Amount Due	\$11,590.80

Amount Due by February 20, 2024 \$11,102.24

Amount not paid by due date may be assessed a late payment charge and an additional deposit.



for more safety tips.

Monthly Usage (kWh) 6000 4800 3600 2400 1200 0 Feb May Jun Jul Sep Oct Nov Dec Jan Mar Apr Aud

Learn about your newly redesigned bill and get deeper insights about your usage by visiting TECOaccount.com



EEB 12

Account #: 321000026104 Due Date: February 20, 2024

\$11,102.24



2023



See reverse side of your paystub for more ways to pay.

Go Paperless, Go Green! Visit TampaElectric.com/Paperless to enroll now.



00000015 FTECO502072404494810 00000 01 00000000 15 007 BERRY BAY COMMUNITY DEVELOPMENT DISTRICT

2005 PAN AM CIR, STE 300 TAMPA, FL 33607-2359

Payment Amount: \$

To ensure prompt credit, please return stub portion of this bill with your payment.

700500002837

Amount Due:

Your account will be drafted on February 20, 2024

Mail payment to: **TECO** P.O. BOX 31318 TAMPA, FL 33631-3318

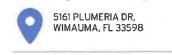
Amount Due:

\$11,102.24

Due Date: February 20, 2024 Account #: 321000026104

Statement Date: February 06, 2024

Your Locations With The Highest Usage



1,798 KWH

Summary of Charges by Service Address Account Number: 321000026104	Page 2 of 13 Agenda Page 49 Energy Usage From Last Month Increased Same Decreased
Service Address: US HWY 301 S, WIMAUMA, FL 33598	Sub-Account Number: 211026770647
	Amount: \$1,852.28
Service Address: US HWY 301 AND SAFFOLD RD PH2, WIMAUMA, FL 33598	Sub-Account Number: 221008266993
	Amount: \$2,212.19
Service Address: US HWY 301 AND SAFFOLD RD PH 1, WIMAUMA, FL 33598	Sub-Account Number: 221008339733
	Amount: \$1,076.21
Service Address: SAFFOLD RD AND US HWY 301 S, WIMAUMA, FL 33598	Sub-Account Number: 221008339741
	Amount: \$525.33
Service Address: US HWY 301 S VILLAGE K, WIMAUMA, FL 33598	Sub-Account Number: 221008339758
	Amount: \$655.41
Service Address: US HWY 301 S VILLAGE M, WIMAUMA, FL 33598	Sub-Account Number: 221008339766

Service Address: US HWY 301 S VILLAGE E, WIMAUMA, FL 33598

Amount: \$471.13

Amount: \$1,384.01

Continued on next page \rightarrow

Sub-Account Number: 221008348866

For more information about your bill and understanding your charges, please visit TampaElectric.com



Please Note: If you choose to pay your bill at a location not listed on our website or provided by Tampa Electric, you are paying someone who is not authorized to act as a payment agent at Tampa Electric. You bear the risk that this unauthorized party will relay the payment to Tampa Electric and do so in a timely fashion. Tampa Electric is not responsible for payments made to unauthorized agents, including their failure to deliver or timely deliver the payment to us. Such failures may result in late payment charges to your account or service disconnection.

Summary of	Charges by	Service Ad	dress				Agenda Page 5	Page 3 of 13	
		oerrice nu	01633			Energy Usage From Last Month			
Account Number	: 321000026104					Increas		Decreased	
Service Addres	s: US HWY 301 S \	/ILLAGE L, WIN	IAUMA, FL 335	98		Sub-Ac	count Number: 2210	08348874	
							Amou	ınt: \$1,380.02	
Service Address	s: US HWY 301 S V	ILLAGE G, WIN	IAUMA, FL 335	98		Sub-Acc	count Number: 2210	08439970	
							Αποι	ınt: \$1,272.02	
Service Address	: 5161 PLUMERIA	DR, WIMAUMA,	, FL 33598			Sub-Acc	count Number: 2210	08657597	
eter	Read Date	Current -	Previous	=	Total Used	Multiplier	Billing Period	Amount	
00861704	01/09/2024	86,718	84,920		1,798 kWh	1	33 Days	\$273.64	
								56.0%	



Agenda Page 51 Sub-Account #: 211026770647 Statement Date: 02/01/2024

Service Address: US HWY 301 S, WIMAUMA, FL 33598

Service Period: 12/08/2023 - 01/09/2024

Rate Schedule: Lighting Service

Charge Details

(

	Lighting Charges		\$1,852.28
	Florida Gross Receipt Tax		\$1.92
	Storm Surcharge	670 kWh @ \$0.00074/kWh	\$0.50
	Clean Energy Transition Mechanism	670 kWh @ \$0.00036/kWh	\$0.24
	Storm Protection Charge	670 kWh @ \$0.03877/kWh	\$25.98
	Lighting Fuel Charge	670 kWh @ \$0.03806/kWh	\$25.50
	Lighting Pole / Wire	42 Poles	\$1189.44
	Fixture & Maintenance Charge	5 Fixtures	\$585.88
	Lighting Energy Charge	670 kWh @ \$0.03406/kWh	\$22.82
9	Electric Charges Lighting Service Items LS-1 (Bright	Choices) for 33 days	

Current Month's Electric Charges

\$1,852.28

Billing information continues on next page ->



Service Address: US HWY 301 AND SAFFOLD RD PH2, WIMAUMA, FL 33598

Service Period: 12/07/2023 - 01/08/2024

Rate Schedule: Lighting Service

Charge Details

Electric Charges

	\$4.78
1665 kWh @ \$0.00074/kWh	\$1.23
1665 kWh @ \$0.00036/kWh	\$0.60
1665 kWh @ \$0.03877/kWh	\$64.55
1665 kWh @ \$0.03806/kWh	\$63.37
45 Poles	\$1479.15
45 Fixtures	\$541.80
1665 kWh @ \$0.03406/kWh	\$56.71
	noices) for 33 days 1665 kWh @ \$0.03406/kWh 45 Fixtures 1665 kWh @ \$0.03806/kWh 1665 kWh @ \$0.03877/kWh 1665 kWh @ \$0.00036/kWh 1665 kWh @ \$0.00074/kWh

Current Month's Electric Charges

\$2,212.19



Agenda Page 53 Sub-Account #: 221008339733 Statement Date: 02/01/2024

Service Address: US HWY 301 AND SAFFOLD RD PH 1, WIMAUMA, FL 33598

Service Period: 12/07/2023 - 01/08/2024

Rate Schedule: Lighting Service

Charge Details

ghting Fuel Charge orm Protection Charge ean Energy Transition Mechanism orm Surcharge orida Gross Receipt Tax	982 kWh @ \$0.03806/kWh 982 kWh @ \$0.03877/kWh 982 kWh @ \$0.00036/kWh 982 kWh @ \$0.00074/kWh	\$37.37 \$38.07 \$0.35 \$0.73 \$2.82
orm Protection Charge ean Energy Transition Mechanism	982 kWh @ \$0.03877/kWh 982 kWh @ \$0.00036/kWh	\$38.07 \$0.35
orm Protection Charge	982 kWh @ \$0.03877/kWh	\$38.07
ghting Fuel Charge	982 kWh @ \$0.03806/kWh	\$37.37
LIN M LOL		
ghting Pole / Wire	28 Poles	\$612.59
xture & Maintenance Charge	28 Fixtures	\$350.83
ghting Energy Charge	982 kWh @ \$0.03406/kWh	\$33.45
ghting Service Items LS-1 (Bright	Choices) for 33 days	
lectric Charges		
	ghting Service Items LS-1 (Bright ghting Energy Charge «ture & Maintenance Charge ghting Pole / Wire	ghting Service Items LS-1 (Bright Choices) for 33 daysghting Energy Charge982 kWh @ \$0.03406/kWhkture & Maintenance Charge28 Fixturesghting Pole / Wire28 Poles

Current Month's Electric Charges

\$1,076.21



Service Address: SAFFOLD RD AND US HWY 301 S, WIMAUMA, FL 33598

Service Period: 12/08/2023 - 01/09/2024

Rate Schedule: Lighting Service

Charge Details

Electric Charges

Lighting Charges		\$525.33
Florida Gross Receipt Tax		\$0.78
Storm Surcharge	270 kWh @ \$0.00074/kWh	\$0.20
Clean Energy Transition Mechanism	270 kWh @ \$0.00036/kWh	\$0.10
Storm Protection Charge	270 kWh @ \$0.03877/kWh	\$10.47
Lighting Fuel Charge	270 kWh @ \$0.03806/kWh	\$10.28
Lighting Pole / Wire	10 Poles	\$283.20
Fixture & Maintenance Charge	10 Fixtures	\$211.10
Lighting Energy Charge	270 kWh @ \$0.03406/kWh	\$9.20
Lighting Service Items LS-1 (Bright	Choices) for 33 days	
Electric ondiges		

Current Month's Electric Charges

\$525.33

Billing information continues on next page ->



Agenda Page 55 Sub-Account #: 221008339758 Statement Date: 02/01/2024

Service Address: US HWY 301 S VILLAGE K, WIMAUMA, FL 33598

Service Period: 12/07/2023 - 01/08/2024

Rate Schedule: Lighting Service

(

9	Electric Charges		
	Lighting Service Items LS-1 (Bright	Choices) for 33 days	
	Lighting Energy Charge	233 kWh @ \$0.03406/kWh	\$7.94
	Fixture & Maintenance Charge	15 Fixtures	\$203.85
	Lighting Pole / Wire	15 Poles	\$424.80
	Lighting Fuel Charge	233 kWh @ \$0.03806/kWh	\$8.87
	Storm Protection Charge	233 kWh @ \$0.03877/kWh	\$9.03
	Clean Energy Transition Mechanism	233 kWh @ \$0.00036/kWh	\$0.08
	Storm Surcharge	233 kWh @ \$0.00074/kWh	\$0.17
	Florida Gross Receipt Tax		\$0.67
	Lighting Charges		\$655.41

Current Month's Electric Charges

\$655.41

Billing information continues on next page ->



Service Address: US HWY 301 S VILLAGE M, WIMAUMA, FL 33598

Service Period: 12/07/2023 - 01/08/2024 Charge Details

Electric Charges

Lighting Charges		\$1,384.01
Florida Gross Receipt Tax		\$1.39
Storm Surcharge	483 kWh @ \$0.00074/kWh	\$0.36
Clean Energy Transition Mechanism	483 kWh @ \$0.00036/kWh	\$0.17
Storm Protection Charge	483 kWh @ \$0.03877/kWh	\$18.73
Lighting Fuel Charge	483 kWh @ \$0.03806/kWh	\$18.38
Lighting Pole / Wire	32 Poles	\$906.24
Fixture & Maintenance Charge	1 Fixture	\$422.29
Lighting Energy Charge	483 kWh @ \$0.03406/kWh	\$16.45
Lighting Service Items LS-1 (Bright	Choices) for 33 days	
Liectife offarges		

Current Month's Electric Charges

\$1,384.01

Billing information continues on next page ->

Rate Schedule: Lighting Service





Service Address: US HWY 301 S VILLAGE E, WIMAUMA, FL 33598

Service Period: 12/08/2023 - 01/09/2024

Rate Schedule: Lighting Service

Charge Details

Flectric Charges		
Lighting Service Items LS-1 (Bright	Choices) for 33 days	
Lighting Energy Charge	190 kWh @ \$0.03406/kWh	\$6.47
Fixture & Maintenance Charge	10 Fixtures	\$166.10
Lighting Pole / Wire	10 Poles	\$283.20
Lighting Fuel Charge	190 kWh @ \$0.03806/kWh	\$7.23
Storm Protection Charge	190 kWh @ \$0.03877/kWh	\$7.37
Clean Energy Transition Mechanism	190 kWh @ \$0.00036/kWh	\$0.07
Storm Surcharge	190 kWh @ \$0.00074/kWh	\$0.14
Florida Gross Receipt Tax		\$0.55
Lighting Charges		\$471.13

Current Month's Electric Charges

\$471.13

Billing information continues on next page ->



Service Address: US HWY 301 S VILLAGE L, WIMAUMA, FL 33598

Service Period: 12/08/2023 - 01/09/2024

Rate Schedule: Lighting Service

Charge Details

\$418.77 \$906.24 h \$18.23 h \$18.57 h \$0.17 h \$0.35 \$1.38
\$906.24 h \$18.23 h \$18.57 h \$10.17
\$906.24 h \$18.23 h \$18.57
\$906.24 h \$18.23
\$906.24
\$418.77
h \$16.3

Current Month's Electric Charges

\$1,380.02

Billing information continues on next page ightarrow





Agenda Page 59 Sub-Account #: 221008439970 Statement Date: 02/01/2024

Service Address: US HWY 301 S VILLAGE G, WIMAUMA, FL 33598

Service Period: 12/08/2023 - 01/09/2024

Rate Schedule: Lighting Service

(

Lighting Service Items LS-1 (Bright		
Lighting Energy Charge	513 kWh @ \$0.03406/kWh	\$17.47
Fixture & Maintenance Charge	27 Fixtures	\$448.47
Lighting Pole / Wire	27 Poles	\$764.64
Lighting Fuel Charge	513 kWh @ \$0.03806/kWh	\$19.52
Storm Protection Charge	513 kWh @ \$0.03877/kWh	\$19.89
Clean Energy Transition Mechanism	513 kWh @ \$0.00036/kWh	\$0.18
Storm Surcharge	513 kWh @ \$0.00074/kWh	\$0.38
Florida Gross Receipt Tax		\$1.47

Current Month's Electric Charges

\$1,272.02

Billing information continues on next page ightarrow

Sub-Account #: 221008657597 Statement Date: 02/01/2024



Service Address: 5161 PLUMERIA DR, WIMAUMA, FL 33598

Meter Read

Meter Location: IRRIGATION

Service Period: 12/08/2023 - 01/09/2024

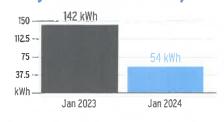
Rate	Schedule:	General	Service	- Non	Demand
------	-----------	---------	---------	-------	--------

Meter Number	Read Date	Current Reading	Previous Reading	 Total Used	Multiplier	Billing Period
1000861704	01/09/2024	86,718	84,920	1,798 kWh	1	33 Days

Charge Details

Fuel Charge	1,798 kWh @ \$0.03843/kWh	\$69.10
Storm Protection Charge	1,798 kWh @ \$0.00775/kWh	\$13.93
Clean Energy Transition Mechanism	1,798 kWh @ \$0.00427/kWh	\$7.68
Storm Surcharge Florida Gross Receipt Tax Electric Service Cost	1,798 kWh @ \$0.00225/kWh	\$4.05 \$6.84 \$273.64

Avg kWh Used Per Day



Current Month's Electric Charges

\$273.64

Total Current Month's Charges

\$11,102.24

Important Messages

Removing Your Envelope. We've noticed that you have been paying your bill electronically lately. To help cut down on clutter and waste, we are no longer including a remittance envelope with your bill. Should you want to mail in your payment, you can request a payment envelope by calling 813-223-0800 or simply use a regular envelope and address it to TECO P.O. Box 31318, Tampa, Florida 33631-3318.



00000015-0000086-Page 14 of 14

٢

<u>CHECK REQUEST FORM</u> <u>Berry Bay</u>

Date:	2/2/2024
Invoice#:	02022024-01
Vendor#:	V00022
Vendor Name:	Berry Bay
Pay From:	Truist Acct# 6498
Description:	Series 2021 - FY 24 Tax Dist ID Int 02/02/2024
Code to:	202.103200.1000
Amount:	\$956.99
Paguastad By:	2/2/2024 Teresa Farlow
Requested By:	

BERRY BAY CDD DISTRICT CHECK REQUEST

Today's Date	<u>2/2/2024</u>
Check Amount	<u>\$956.99</u>
Payable To	Berry Bay CDD
Check Description	Series 2021 - FY 24 Tax Dist. ID Int 2/2/24
Special Instructions	Do not mail. Please give to Eric Davidson

(Please attach all supporting documentation: invoices, receipts, etc.)

Eric

Authorization

DM		
Fund	001	
G/L		
Object Code		
Chk #	Date	

BERRY BAY CDD

TAX REVENUE RECEIPTS AND TRANSFER SCHEDULE

FISCAL YEAR 2024, TAX YEAR 2023

					Distribution Number &	Proof	Proof Date Transferred 80 - 644	Proof Distribution Number & 80 - 644 27 - 646	Proof Distribution Number & Date Transferred 80 - 644 27 - 646 65 - 647	Proof Distribution Number & Date Transferred 80 - 644 27 - 646 65 - 647 79 - 649	ProofDistribution Number & Bate Transferred80-64427-64663-64679-64773-649	ProofDistribution Number & Date Transferred80-64427-64663-64779-64932-649	ProofDistribution Number & Date Transferred80-64427-64663-64679-64932-64955-651	Proof Distribution Number & Date Transferred 80 - 644 27 - 646 65 - 647 79 - 649 32 - 649 32 - 651 32 - 651 99 - Int 2/2/24	ProofDistribution Number & Date Transferred80-64427-64663-64764-64979-64973-65155-65227-65599-Int 2/2/24	Proof Distribution Number & 0 ate Transferred 80 - 644 27 - 646 65 - 646 79 - 649 32 - 649 32 - 649 91 - 651 27 - 651 29 - 1000 21 - 652 22 - 1000 23 - 1000 249 - 651 25 - 1000 27 - 1000 28 - 1000 29 - 1000 2000 - 1000 21 - 1000 21 - 1000 21 - 1000 21 - 1000 21 - 1000	Proof Distribution Number & Date Transferred 80 - 644 27 - 644 65 - 646 79 - 647 73 - 647 79 - 647 79 - 651 32 - 651 99 - Imt 2/2/24 91 - Imt 2/2/24 92 - Imt 2/2/24	Proof Distribution Number & 0 ate Transferred 80 - 644 27 - 646 65 - 646 79 - 649 32 - 649 27 - 649 99 - 651 99 - 1mt 2/2/24 - - 1mt 2/2/24 - - 1mt 2/2/24 - - 1mt 2/2/24	Proof Distribution Number & 044 80 - 644 27 - 644 65 - 646 79 - 649 32 - 649 32 - 651 32 - 651 99 - 1mt 2/2/24 - - - - - - - - - - - - - - - <	Proof Distribution Number & Date Transferred 80 - 644 27 - 644 65 - 646 79 - 647 79 - 647 79 - 647 79 - 651 27 - 651 99 - 1112/2/24 91 - 655 92 - 1112/2/24 93 - 1112/2/24	Proof Distribution Number & Date Transferred 80 - 644 27 - 644 65 - 646 79 - 647 79 - 647 79 - 651 79 - 651 79 - 652 99 - Int 2/2/24 9 - 1nt 2/2/24 9 - 1nt 2/2/24 9 - 1nt 2/2/24 1 - 1nt 2/2/24	Proof Distribution Number & Date Transferred 80 - 644 27 - 644 65 - 646 79 - 647 79 - 647 79 - 651 79 - 651 55 - 652 99 - Int 2/2/24 9 - 655 9 - 1nt 2/2/24 9 - 1nt 2/2/24 1 - 1nt 2/2/24
	9		57.20%	Rounded 2021 Debt Service	Revenue	1,500.80	25,213.27	41,121.65	7,203.79	492,559.32	312,764.55	4,549.27			1	•		•	1	885,869.64	995,377.48	(109,507.84)
	89%		0/ 07·/ C	Raw Numbers 2021 Debt Service	Revenue	1,500.80	25,213.27	41,121.65	7,203.79	492,559.32	312,764.55	4,549.27	956.99	1		•		1		885,869.65		
0	0.427400 0.572600 1.000000	/07L CF	44.1470	Rounded Operations Revenue,	Occupied Units	1,120.22	18,819.69	30,694.03	5,377.06	367,656.15	233,453.72	3,395.67	714.32		•					661,230.86	742,969.69	(81,738.83)
CAMILLANT T FOR THAT T MARY T	42.740% 57.260% 100.0000%	7077 CV	44.14 /0	Raw Numbers Operations Revenue,	Occupied Units	1,120.22	18,819.69	30,694.03	5,377.06	367,656.15	233,453.72	3,395.67	714.32	3				L		661,230.85		
STIMOUNT IMPORT	742,969.69 995,377.48 1,738,347.17				Amount Received	2,621.02	44,032.96	71,815.68	12,580.85	860,215.47	546,218.27	7,944.94	1,671.31							1,547,100.50	1,738,347.17	(191,246.67)
	Net O&M Net DS Net Total				Date Received	11/8/2023	11/17/2023	11/22/2023	12/5/2023	12/7/2023	12/15/2023	1/5/2024	2/2/2024							TOTAL	Net Total on Roll	Collection Surplus / (Deficit)

ALL BURNES
NANCY C. MILLAN
HILLSBOROUGH COUNTY TAX COLLECTOR

Distribution of Interest E	arned on Investments	for the Quarter Ending December 31, 2023	02/02/2024
Distribution Category	Act System Num	Funding Agency	Distributed Amt
Bank Interest	DD0153	BELMONT II CDD	2,286.62
Bank Interest	DD0154	FISHHAWK RANCH CDD	6,557.93
Bank Interest	DD0155	LYNWOOD CDD	827.70
Bank Interest	DD0156	RHODINE ROAD NORTH CDD	1,341.17
Bank Interest	DD0157	NORTH PARK ISLE CDD	1,248.20
Bank Interest	DD0158	BELMOND RESERVE CDD	1,487.77
Bank Interest	DD0159	HAWKSTONE CDD	1,659.11
Bank Interest	DD0160	BERRY BAY CDD	1,671.31
Bank Interest	DD0161	SOUTH CREEK CDD	573.69
Bank Interest	DD0163	VARREA SOUTH CDD	309.68
Bank Interest	DD0165	MANGROVE POINT AND MANGROVE MANOR CDD	635.83
Bank Interest	DD0170	WATERSET SOUTH CDD	666.99
Bank Interest	DF0001	FLORIDA GREEN FINANCE AUTHORITY	1,606.99
Bank interest	DF0002	FLORIDA RESILIENCY AND ENERGY DISTRICT	322.35
Bank Interest	DF0003	FLORIDA PACE FUNDING AGENCY	385.05
Bank Interest	DF0004	GREEN CORRIDOR PROPERTY ASSESSMENT	2,192.49
Bank Interest	DA0002	Hills Property Appraiser	0.00
Bank Interest	DC0001	PORT AUTHORITY	11,610.12
Bank Interest	DC0003	SCHOOL - LOCAL	372,638.37
Bank Interest	DC0003	SCHOOL - STATE	522,499.31
Bank Interest	DC0003	SCHOOL I-SF	0.18
Bank Interest	DC0002	HILLS CO TRANSIT AUTHORITY	73,360.86
Bank Interest	DC0005	WATER MANAGEMENT	30,803.35
Bank Interest	DC0005	WATER MANAGEMENT N	0.10
Bank Interest	DC0005	WATER MANAGEMENT A	0.83
Bank Interest	DC0005	WATER MANAGEMENT H	0.50

<u>CHECK REQUEST FORM</u> <u>Berry Bay</u>

Date:	2/9/2024	
Invoice#:	02072024-01	
Vendor#:	V00022	
Vendor Name:	Berry Bay	
Pay From:	Truist Acct# 6498	
Description:	Series 2021 - FY 24 Tax Dist ID 662	
Code to:	202.103200.1000	
Amount:	\$3,064.11	
Requested By:	Teresa Farlow	2/9/2024

BERRY BAY CDD DISTRICT CHECK REQUEST

Today's Date	2/9/2024
Check Amount	<u>\$3,064.11</u>
Payable To	Berry Bay CDD
Check Description	Series 2021 Tax Dist ID 662
Special Instructions	Do not mail. Please give to Eric Davidson

(Please attach all supporting documentation: invoices, receipts, etc.)

Eric

Authorization

DM				
Fund		001		
G/L				
Object	Code			
Chk	#		Date	

BERRY BAY CDD

TAX REVENUE RECEIPTS AND TRANSFER SCHEDULE FISCAL YEAR 2024, TAX YEAR 2023

0.427400

Fiscal Year 2024 Percentages

42.740%

742,969.69

Dollar Amounts

Payments (CDD check#) 426 426 432 432 432 444 444 **Distribution Number & Date Transferred** Int 2/2/24 649 655 662 646 647 651 644 652 Proof 1 4 . (106,443.73) 1,500.80 956.99 41,121.65 492,559.32 312,764.55 888 933.75 995,377.48 7,203.79 4,549.27 3,064.11 25,213.27 ÷. 1 **2021 Debt Service** Rounded Revenue 57.26% 89% 956.99 888,933.76 1,500.80 25,213.27 41,121.65 7,203.79 492,559.32 312,764.55 4,549.27 3,064.11 ı 1 2021 Debt Service Raw Numbers Revenue 57.26% 1.000000 0.572600 5,377.06 (79,451.71) 714.32 2,287.12 742,969.69 3,395.67 663,517.98 18,819.69 367,656.15 1,120.22 30,694.03 233,453.72 **Operations Revenue**, ı **Occupied Units** Rounded 42.74% 2,287.12 57.260% 100.0000% 5,377.06 233,453.72 714.32 663,517.97 1,120.22 18,819.69 30,694.03 367,656.15 3,395.67 **Operations Revenue, Occupied Units** Raw Numbers 42.74% (185,895.44) 5,351.23 995,377.48 Amount Received 1,671.31 1,738,347.17 44,032.96 71,815.68 12,580.85 860,215.47 546,218.27 7,944.94 1,552,451.73 ,738,347.17 2,621.02 **Date Received Collection Surplus /** 11/17/2023 11/22/2023 12/15/2023 Net Total on Roll 12/5/2023 12/7/2023 2/2/2024 11/8/2023 1/5/2024 2/7/2024 **FOTAL** (Deficit)

Net O&M Net DS Net Total

Hillsborough County Tax Collector - Distribution by Agency - CURRENT YEAR - for 01-01-2024 to 01-31-2024 dated 02-06-2024. - Run 02/05/2024 02:16PM

Real Estate Current 662 0 Real Estate Current 662 0 0 Real Estate Current 662 0 0 0	DD0157 NORTH PARK ISLE CDD DD0158 BELMOND RESERVE CDD DD0159 HAWKSTONE CDD DD0160 BERRY BAY CDD DD0165 MANGROVE POINT AND MANGROVE DD0170 WATERSET SOUTH CDD DD01710 HERSET SOUTH CDD DD0170 HERSET SOUTH CDD DD0171 FLORIDA GREEN FINANCE AUTHORITY	2,994,30 8,116,85 143,338,44 5,571,88 3,649,30 32,678,06	00.0 00.0 00.0	0.00					
662 662 662 662 662 662 662 662	BELMONI HAWKSTO BERRY B BERRY B MANGRO MANORO WATERSI FLORIDA	8,116.85 143,338.44 5,571.88 3,649.30 32,678.06	0.00		0.00	-59.90	2,935.00	58.70	2,876.30
662 662 662 662 662 662 662 662	HAWKSTI BERRY B MANGRO MANOR C WATERSI FLORIDA	143,338,44 5,571,88 3,649.30 32,678,06	0.00	0.00	0.00	-162.33	7,954.52	159.10	7,795.42
662 662 662 662 662 662 662	BERRY B MANGRO MANOR O WATERSI FLORIDA	5,571.88 3,649.30 32,678.06	0.00	0.00	0.00	-3,459.95	139,878.49	2,797.57	137,080.92
662 662 662 662 662 662	MANGRO MANOR C WATERSI FLORIDA	3,649.30 32,678.06	000	0.00	0.00	-111.44	5,460.44	109.21	5,351.23
662 662 662 662 662	FLORIDA	32,678.06	00.0	0.00	0.00	-82.94	3,566.36	71.32	3,495.04
662 662 662 662	FLORIDA		0.00	0.00	0.00	-881.34	31,796.72	635.93	31,160.79
662 662 662		6,578.65	0.00	0.00	00.0	00.0	6,578.65	131.56	6,447.09
662 662	DF0001 FLORIDA GREEN FINANCE AUTHORITY	319.19	0.00	0.00	0.00	00.0	319 19	6.39	312.80
662	DF0001 FLORIDA GREEN FINANCE AUTHORITY	6,897.84	0.00	0.00	0.00	0.00	6,897.84	137.95	6,759.89
	DF0002 FLORIDA RESILIENCY AND ENERGY DISTRICT	6,917.65	0.00	0.00	0.00	00.0	6,917.65	138.35	6,779.30
Real Estate Current 662 C	DF0004 GREEN CORRIDOR PROPERTY ASSESSMENT	161,517.95	0.00	0.00	0.00	0.0	161,517.95	3,230.36	158,287.59
Real Estate Installment 662 C	DF0004 GREEN CORRIDOR PROPERTY ASSESSMENT	4,109.74	0.00	0.00	0.00	00.0	4,109.74	82.20	4,027.54
Real Estate Current, Real Estate 662 C	DF0004 GREEN CORRIDOR PROPERTY ASSESSMENT	165,627.69	0.00	0.00	0.00	0.00	165,627.69	3,312.56	162,315.13
Central Assessment Current, Real 662 Estate Current, Real Estate Installment, Tangible Property Current, Tangible Property Installment		66,270,592.81 3	3,850.00	0.00	0.00	-1,484,965.63	64,787,973.69	1, 121, 443.26	63,666,530.43

19

<u>CHECK REQUEST FORM</u> <u>Berry Bay</u>

'n.

Date:	2/14/2024	
Invoice#:	02122024-01	
Vendor#:	V00022	
Vendor Name:	Berry Bay	
Pay From:	Truist Acct# 6498	
Description:	Series 2023 - FY 24 DS Assessment	
Code to:	203.103200.1000	
Amount:	\$65,001.00	
Requested By:	Teresa Farlow	2/14/2024

BERRY BAY CDD DISTRICT CHECK REQUEST

Today's Date	2/12/2024
Check Amount	<u>\$65,001.00</u>
Payable To	BERRY BAY CDD
Check Description	Series 2023 - FY24 DS assessment
Special Instructions	Do not mail. Please give to Eric

(Please attach all supporting documentation: invoices, receipts, etc.)

Authorization

DM			
Fund	0	<u>)1</u>	
G/L	2	0702	
Object C	ode		
Chk	#	Date	

BERRY BAY COMMUNITY DEVELOPMENT DISTRICT

Date:2/12/2024To:TeresaFrom:Eric

RE: Off-Roll: Deposit to O&M Account FY 2024

I. Please deposit to O&M account II. Please process Due to Debt Service distribution

Check	Number	Date	Amount
	1837085	2/9/2024	\$44,770.79
	0	1/0/1900	\$0.00

Total Deposit - Off roll: \$ 44,770.79

LENNAR - POD D

Allocation of Proceeds Collected Off Roll					
Date	Lot / Block #		Address	FY 2023 O&M Obligation	Deposit
2/9/202	4 40 Lots	40	TBD	\$44,770.79	\$44,770.79
1/0/190	0 0	0	0	\$0.00	\$0.00
			,	\$44,770.79	\$44,770.79
1					

Berry Bay Community Development District

te Check Date DS	2/9/2024	╞	
Check Date 0&M	2/9/2024		
DS Check #	1837085		
O&M Check # DS Check #	1837085		
DS	\$65,001.00		S65,001.00
O&M	\$44,770.79		\$109,771.79 \$44,770.79
Total Assessment	\$109,771.79		\$109,771.79
Closing Date	2/9/2024		
Address	TBD		
Lot Number	40 Lots		
Lot Size	40		
FOLIO			

Agenda Page 73

INVOICE

Agenda Page 74

Spearem Enterprises, LLC 7842 Land O' Lakes Blvd. #335 Land O' Lakes, FL 34638 spearem.jmb@gmail.com +1 (813) 997-8101



Berry Bay CDD

Bill to

Berry Bay CDD inframark 2005 Pan Am Circle, Suite 300 Tampa , FL 33607 Ship to Berry Bay CDD inframark 2005 Pan Am Circle, Suite 300 Tampa , FL 33607

\$480.00

Invoice details

Invoice no.: 5955 Terms: Net 15 Invoice date: 01/31/2024 Due date: 02/15/2024

Date	Product or service	SKU	Qty	Rate	Amount
		20 and at the end of b	6 perry grove re	\$80.00 d. price includ	\$480.00 es
	Date	Labor	Labor pick up and remove trash and debris around ponds 10 11 16 18 20 and at the end of b	Labor 6 pick up and remove trash and debris around ponds 10 11 16 18 20 and at the end of berry grove re	Labor 6 \$80.00 pick up and remove trash and debris around ponds 10 11 16 18 20 and at the end of berry grove rd. price include

Total

Note to customer

Thank You! We Appreciate Your Business.



Bill To
Berry Bay CDD
2005 Pan Am Circle
Suite 300
Tampa, FL 33607

Invoice 122	72
PO#	Date
	07/31/2023
Sales Rep	Terms
Tom Bryant	Net 30

Agenda Page 75

Property Address	
Berry Bay CDD	
4982 Eagle Rock Dr	
Wimauma, FL 33598	

Description	Amount
#6924 - Irrigation Repairs 2023	

This is a work order to complete the following repairs:

(Control A)

Plumeria - trouble shoot pump down. Found pump was unplugged by contractors. Plugged back in and reset system.

Parts list:

None Used

Pricing includes all materials and labor to complete the above described work.

Irrigation Enhancement - 07/10/2023

\$336.00

Total	\$336.00
Credits/Payments	(\$0.00)
Balance Due	\$336.00



Bill To
Berry Bay CDD
2005 Pan Am Circle
Suite 300
Tampa, FL 33607

Invoice 122	73
PO#	Date
	07/31/2023
Sales Rep	Terms
Tom Bryant	Net 30

Agenda Page 77

Property Address	
Berry Bay CDD	
4982 Eagle Rock Dr	
Wimauma, FL 33598	

Description	Amount
#6925 - Irrigation Repairs 2023	

This is a work order to complete the following repairs:

(Control A)

Zone 137 - Broken main line and 2" valve.

Parts list:

- (2) 2" male adapter.
- (1) 2" Hunter IVC valve.
- (1) 2" slip fix.
- (1) 2" coupler.

Pricing includes all materials and labor to complete the above described work.

Total	\$913.83
Credits/Payments	(\$0.00)
Balance Due	\$913.83



Bill To
Berry Bay CDD
2005 Pan Am Circle
Suite 300
Tampa, FL 33607

Invoice 122	74
PO#	Date
	07/31/2023
Sales Rep	Terms
Tom Bryant	Net 30

Agenda Page 79

Property Address	
Berry Bay CDD	
4982 Eagle Rock Dr	
Wimauma, FL 33598	

Description	Amount
#6929 - Irrigation Repairs 2023	

This is a work order to complete the following repairs:

(Control A)

Zone 123 - Repaired lateral line break.

Zone 155 - Replaced bad solenoid.

Parts list:

(1) Hunter single zone solenoid.

- (2) DBRY connector.
- (2) wire connector.
- (1) reducer 1'' to 1/2''.
- (1) 1/2'' coupler.
- (3') 1/2" pvc.

Pricing includes all materials and labor to complete the above described work.

Irrigation Enhancement - 07/10/2023

\$520.00

Total	\$520.00
Credits/Payments	(\$0.00)
Balance Due	\$520.00



Bill To

Berry Bay CDD 2005 Pan Am Circle Suite 300 Tampa, FL 33607

Invoice 122	75
PO#	Date
	07/31/2023
Sales Rep	Terms
Tom Bryant	Net 30

Agenda Page 81

Amount

Property Address	
Berry Bay CDD	
Berry Bay CDD 4982 Eagle Rock Dr	
Wimauma, FL 33598	

Description

#6957 - Irrigation Repairs 2023

This is a work order to complete the following repairs:



Zone 46 - replace failing valve.

Zone 131 - Replace failing valve.

Parts list:

- (2) 2" Hunter ICV valve.
- (2) 2" slip fix.
- (4) 2" male adapter.
- (4) DBRY connector.

Pricing includes all materials and labor to complete the above described work.

Irrigation Enhancement - 07/28/2023

\$2,093.30

Total	\$2,093.30
Credits/Payments	(\$0.00)
Balance Due	\$2,093.30



Bill To	Property Address
Berry Bay CDD	Berry Bay CDD
2005 Pan Am Circle	4982 Eagle Rock Dr
Suite 300	Wimauma, FL 33598
Tampa, FL 33607	

PO#	Date
	07/31/2023
Sales Rep	Terms
Tom Bryant	Net 30

Invoice

Agenda Page 83

12276

Description	Amou
#6955 - Irrigation Repairs 2023	

This is a work order to complete the following repairs:

Zone 3 - Broken 2" main line (broken by construction.

Controller trouble shooting and found power turned off at the well point. Tech reset the system and adjusted all zones to make up for missed watering.

Parts list:

- (1) 2" slip fix.
- (8') 2" pvc pipe.
- (2) 2" coupler.

Pricing includes all materials and labor to complete the above described work.

Irrigation Enhancement - 07/28/2023

\$579.00

unt

Total	\$579.00
Credits/Payments	(\$0.00)
Balance Due	\$579.00



Berry Bay CDD 2005 Pan Am Circle Suite 300 Tampa, FL 33607

Invoice	133	26
PO#		Date
		09/25/2023
Sales Rep		Terms
Tom Bryant		Net 30

Agenda Page 85

Property Address	
Berry Bay CDD	
4982 Eagle Rock Dr	
Wimauma, FL 33598	

Description

Amount

#7976 - Irrigation Repairs Proposal 2023

This is a work order to complete the following repairs:

Controller A - Replace failed Hunter ACC 2 controller face plate.

Parts list:

(1) Hunter ACC 2 face plate.

Pricing includes all materials and labor to complete the above described work.

Irrigation Enhancement - 09/25/2023

\$1,279.50

Total	\$1,279.50
Credits/Payments	(\$0.00)
Balance Due	\$1,279.50



Bill To	Property Address
Berry Bay CDD	Berry Bay CDD
2005 Pan Am Circle	4982 Eagle Rock Dr
Suite 300	Wimauma, FL 33598
Tampa, FL 33607	

Description	Amount
#7993 - Irrigation Repairs 2023	

This is a work order to complete the following repairs:

Controller A (Field) - Zone 141 and 142 (by Living Coral St 3000 and Berry Grove Blvd 5100) - Replace 6 popup heads and 1 valve box that were damaged by contractors installing a new sidewalk.

Parts list:

- (6) 6" popup Hunter.
- (6) 1/2" street elbow.
- (3) 1/2" T.
- (6) 15sst nozzle.
- (4) DBRY connector.
- (1) 10" round valve box.

Pricing includes all materials and labor to complete the above described work.

Agenda Page 86

Invoice 13327

PO#	Date
	09/25/2023
Sales Rep	Terms
Tom Bryant	Net 30

Total	\$859.50
Credits/Payments	(\$0.00)
Balance Due	\$859.50



Bill To

		09/25/2023
	Sales Rep	Terms
	Tom Bryant	Net 30
		,
Property Address		

Invoice

PO#

Agenda Page 88

Date

13328

Berry Bay CDD	Berry Bay CDD
2005 Pan Am Circle	4982 Eagle Rock Dr
Suite 300	Wimauma, FL 33598
Tampa, FL 33607	
	-

Description	Amount
#8004 - Irrigation Repairs 2023	

This is a work order to complete the following repairs:

Controller A (Field) - Zone 111 (by Marine Grass and Berry Grove) - Replace (8) 6" Hunter popup heads and nozzles that were damaged by contractors installing a new sidewalk.

Parts list:

- (8) 6" popup Hunter.
- (8) 1/2" street elbow.
- (4) 1/2" T.
- (8) 15sst nozzle.
- (20') 1/2" flex pipe.

Pricing includes all materials and labor to complete the above described work.

Irrigation Enhancement - 09/20/2023

Total	\$890.40
Credits/Payments	(\$0.00)
Balance Due	\$890.40

Phone 813-985-9381 www.sunriselandscape.com



PO#	Date
	02/01/2024
Sales Rep	Terms
Tom Bryant	Net 30

Invoice 16255

Agenda Page 90

Bill To
Berry Bay CDD
Berry Bay CDD
2005 Pan Am Circle
Suite 300
Tampa, FL 33607

Property Address	
Berry Bay CDD	
4982 Eagle Rock Dr	
Wimauma, FL 33598	

Item	Qty / UOM	Rate	Ext. Price	Amount
#9250 - Irrigation Repairs Proposal 2024				

This is an irrigation system repair work order to repair the following:

Location - Controller A - Zone 85 is not operating due to a bad decoder and solenoid that needs to be replaced.

Parts Listing:

- (1) Hunter single station decoder.
- (1) Hunter solenoid.
- (4) DBRY wire connector.
- (4) Wire connector.

Price includes all labor and materials to complete above listed scope of work.

Irrigation Repairs - 01/31/2024

Total	\$478.22
Credits/Payments	(\$0.00)
Balance Due	\$478.22



PO#	Date
	02/23/2024
Sales Rep	Terms
Tom Bryant	Net 30

Invoice

Agenda Page 92

16704

Bill To
Berry Bay CDD
Berry Bay CDD
2005 Pan Am Circle
Suite 300
Tampa, FL 33607

Property Address	
Berry Bay CDD	
4982 Eagle Rock Dr	
Wimauma, FL 33598	

Item	Qty / UOM	Rate	Ext. Price	Amount
#9480 - Irrigation Repairs Proposal 2024				

This is an irrigation system repair work order to repair the following:

Location - Controller A - Zone 65 is not operating due to a bad decoder and solenoid that needs to be replaced.

Parts Listing:

- (1) Hunter single station decoder.
- (1) Hunter solenoid.
- (4) DBRY wire connector.
- (4) Wire connector.

Price includes all labor and materials to complete above listed scope of work.

Irrigation Repairs - 02/21/2024

Total	\$700.75
Credits/Payments	(\$0.00)
Balance Due	\$700.75

BLUE LIFE POOL SERVICE PO Box 1628 Land O Lakes, FL 34639 US +1 8135975009 accounts@bluelifepools.com www.bluelifepoolsfl.com

BLUE LIFE

5380 1	Y BAY NIGHT TIDE LN UMA, FL 33598		-		NY IT TIDE LN A, FL 33598		
INVOICE #	DATE	TOTAL DUE	DUE DATE		TERMS	ENCLOS	ED
13930	02/13/2024	\$285.00	03/14/20)24	Net 30		

DATE		DESCRIPTION	QTY	RATE	AMOUNT
	PART	NEW RETURN GUTTER	1	35.00	35.00
	LABOR REPAIR	FULL INSTALLATION	1	250.00	250.00
		BALANCE DU	E		\$285.00

Colwill Engineering Technologies, Inc. 4750 East Adamo Drive Tampa, FL 33605 Ph:



Invoice

Total Invoice Amount:

\$625.00

	C	ustomer Information	Inv No: 1200	Date: 1/26/2024		Page 1 of 1
\bigcap				Invoice Description		
	I nframark 2005 Pan AM Ci Suite 300	rcle		T0007455 1/26/2024 T0007455 - Berry Bay C	-	
	Tampa, FL 3360 Angie.Grunwald(7 @inframark.com		Project No: ⁄O Number:		
ltem No	Date	Description of We	ork	Units	Unit Cost	Amount
1	01/26/2024	Colwill Notes: Troubleshoot Paxton Padlock Lock was faulty and recived an RMA from P Second trip-installed new lock under warran Adjust strike on main gate and door closer.	axton.	0.00	0.00	625.00

Total Amount Due This Invoice:

\$625.00

Please remit payment to the address listed above. Should you have any questions, feel free to call Leslie Lawther @ 813-418-5002 or email to L.Lawther@ColwillEngineering.com. Thank you!

CorlinServices LLC 7818126511 11237 Spring Point Circle Riverview, FL 33579



Billed To Berry Bay	Date of Issue 02/06/2024	Invoice Number 0000130		nt Due (USD)
	Due Date 03/07/2024		¥	
Description		Rate	Qty	Line Total
	exterior walls, exterior ceilings, ar lings at the clubhouse building at		1	\$425.00

Subtotal Tax	425.00 0.00
Total Amount Paid	425.00 0.00
Amount Due (USD)	\$425.00

INVOICE



2002 West Grand Parkway North

BILL TO CUSTOMER ID Berry Bay Community Development C2278 District PO# 2005 Pan Am Cir Ste 300 FO# Tampa FL 33607-6008 Linited States	2002 West Grand Parkway North Suite 100 Katy, TX 77449	INVOICE# #110832
Berry Bay Community Development District PO# 2005 Pan Am Cir Ste 300 Tampa FL 33607-6008	BILL TO	
District PO# 2005 Pan Am Cir Ste 300 Tampa FL 33607-6008		C2278
Tampa FL 33607-6008		PO#
	Tampa FL 33607-6008 United States	

Services provided for the Month of: February 2024

DESCRIPTION	QTY	UOM	RATE	MARKUP	AMOUNT
Work Order WOBBCDD02012024- Clean, re-sand and finish the moment signs	1	Ea	3,000.00		3,000.00
Subtotal					3,000.00

Subtotal \$3,000.00
Tax \$0.00

Remit To : Inframark LLC, PO BOX 733778, Dallas, Texas, 75373-3778

To pay by Credit Card, please contact us at 281-578-4299, 9:00am - 5:30pm EST, Monday - Friday. A surcharge fee may apply.

To pay via ACH or Wire, please refer to our banking information below: Account Name: INFRAMARK, LLC ACH - Bank Routing Number: 111000614 / Account Number: 912593196 Wire - Bank Routing Number: 021000021 / SWIFT Code: CHASUS33 / Account Number: 912593196

Please include the Customer ID and the Invoice Number on your form of payment.

INVOICE

Agenda Page 98

Spearem Enterprises, LLC 7842 Land O' Lakes Blvd. #335 Land O' Lakes, FL 34638 spearem.jmb@gmail.com +1 (813) 997-8101



Berry Bay CDD

Bill to

Berry Bay CDD inframark 2005 Pan Am Circle, Suite 300 Tampa , FL 33607 Ship to Berry Bay CDD inframark 2005 Pan Am Circle, Suite 300 Tampa , FL 33607

Invoice details

Invoice no.: 5962 Terms: Net 15 Invoice date: 02/11/2024 Due date: 02/26/2024

#	Date	Product or service	SKU	Qty	Rate	Amount
1.		Labor		1	\$200.00	\$200.00
		repair gate to the basketball ct. repair hand crank for basketball hoop and remove debris from the main drag				

Total	\$200.00

Note to customer

Thank You! We Appreciate Your Business.



Bill To

Berry Bay CDD Berry Bay CDD 2005 Pan Am Circle Suite 300 Tampa, FL 33607 Agenda Page 99

Invoice 16283

PO#	Date
	02/08/2024
Sales Rep	Terms
Tom Bryant	Net 30

Property Address	
Berry Bay CDD	
4982 Eagle Rock Dr	
Wimauma, FL 33598	

Item	Qty / UOM	Rate	Ext. Price	Amount
#9083 - Dog Park Muhly Grasses Install 202	24			



Purpose: Provide pricing to install 20 Pink Muhly Grasses in open bed areas pictured above.

Process: Sunrise Landscape to supply and install 20 #3 Pink Muhly Grasses in pictured location. Specific plant layout to be premarked by Tom Bryant prior to crew starting work. Price includes any needed irrigation adjustments and mulch touch up.

Result: Muhly grasses added as needed.

EM - Installation - 02/02/2024	\$661.38
Irrigation Installation - 02/02/2024	\$84.00

Total	\$745.38
Credits/Payments	(\$0.00)
Balance Due	\$745.38

4C

Berry Bay Community Development District

Financial Statements (Unaudited)

Period Ending February 29, 2024

Prepared by:



2005 Pan Am Circle ~ Suite 300 ~ Tampa, Florida 33607 Phone (813) 873-7300 ~ Fax (813) 873-7070

BERRY BAY COMMUNITY DEVELOPMENT DISTRICT

Balance Sheet

As of February 29, 2024

(In Whole Numbers)

ACCOUNT DESCRIPTION	G	ENERAL FUND	RIES 2021 3T SERVICE FUND	ERIES 2022 BT SERVICE FUND	ERIES 2021 CAPITAL PROJECTS FUND	SERIES 2022 CAPITAL PROJECTS FUND	GENERAL XED ASSETS ACCOUNT ROUP FUND	GENERAL ONG-TERM DEBT ACCOUNT ROUP FUND	TOTAL
ASSETS									
Cash - Operating Account	\$	687,867	\$ -	\$ -	\$ -	\$ -	\$ -	\$ -	\$ 687,867
Cash in Transit		-	-	65,001	-	-	-	-	65,001
Due From Other Funds		150,868	499,196	-	-	-	-	-	650,064
Investments:									
Acq. & Construction - Amenity		-	-	-	376,786	-	-	-	376,786
Acq. & Construction - Master		-	-	-	1	-	-	-	1
Acquisition & Construction Account		-	-	-	-	231	-	-	231
Construction Fund		-	-	-	30,191	-	-	-	30,191
Construction Fund Custody		-	-	-	67,704	-	-	-	67,704
Reserve Fund		-	497,689	446,075	-	-	-	-	943,764
Revenue Fund		-	959,231	240,617	-	-	-	-	1,199,848
Fixed Assets									
Equipment and Furniture		-	-	-	-	-	122,485	-	122,485
Construction Work In Process		-	-	-	-	-	18,293,605	-	18,293,605
Amount Avail In Debt Services		-	-	-	-	-	-	497,448	497,448
Amount To Be Provided		-	-	-	-	-	-	23,019,918	23,019,918
TOTAL ASSETS	\$	838,735	\$ 1,956,116	\$ 751,693	\$ 474,682	\$ 231	\$ 18,416,090	\$ 23,517,366	\$ 45,954,913
LIABILITIES									
Accounts Payable	\$	37,692	\$ -	\$ -	\$ -	\$ -	\$ -	\$ -	\$ 37,692
Unearned Revenue		-	-	-	32,304	-	-	-	32,304
Bonds Payable		-	-	-	-	-	-	17,087,366	17,087,366
Bonds Payable - Series 2023		-	-	-	-	-	-	6,430,000	6,430,000
Due To Other Funds		-	-	122,664	527,400	-	-	-,,	650,064
TOTAL LIABILITIES		37,692		122,664	559,704	-	_	23,517,366	24,237,426

BERRY BAY COMMUNITY DEVELOPMENT DISTRICT

Balance Sheet

As of February 29, 2024

(In Whole Numbers)

ACCOUNT DESCRIPTION	GENERAL FUND	SERIES 2021 DEBT SERVICE FUND	SERIES 2022 DEBT SERVICE FUND	SERIES 2021 CAPITAL PROJECTS FUND	SERIES 2022 CAPITAL PROJECTS FUND	GENERAL FIXED ASSETS ACCOUNT GROUP FUND	GENERAL LONG-TERM DEBT ACCOUNT GROUP FUND	TOTAL
FUND BALANCES								
Restricted for:								
Debt Service	-	1,956,116	629,029	-	-	-	-	2,585,145
Capital Projects	-	-	-	-	231	-	-	231
Unassigned:	801,043	-	-	(85,022)	-	18,416,090	-	19,132,111
TOTAL FUND BALANCES	801,043	1,956,116	629,029	(85,022)	231	18,416,090	-	21,717,487
TOTAL LIABILITIES & FUND BALANCES	\$ 838,735	\$ 1,956,116	\$ 751,693	\$ 474,682	\$ 231	\$ 18,416,090	\$ 23,517,366	\$ 45,954,913

Statement of Revenues, Expenditures and Changes in Fund Balances

For the Period Ending February 29, 2024 General Fund (001) (In Whole Numbers)

Special Assmnts- CDD Collected 307,351 395,922 88,571 128,82% Other Miscellaneous Revenues - 575 575 0.00% TOTAL REVENUES 1,050,320 1,125,316 74,996 107.14% EXPENDITURES Administration .	ACCOUNT DESCRIPTION	ANNUAL ADOPTED BUDGET	YEAR TO DATE ACTUAL	VARIANCE (\$) FAV(UNFAV)	YTD ACTUAL AS A % OF ADOPTED BUD	
Special Assmnts- Tax Collector 742,969 728,519 (14,450) 98.06% Special Assmnts- CDD Collected 307,351 395,922 88,571 128.82% Other Miscellaneous Revenues - 575 575 0.00% TOTAL REVENUES 1,050,320 1,125,316 74,996 107.14% EXPENDITURES 3,000 8,800 26.67% ProlServ-Trustee Fees 1,000 3,200 8,800 26.67% Disclosure Report 4,200 4,750 (550) 113.19% District Counsel 10,000 13,807 (3,807) 138.07% District Manager 36,000 15,000 21,000 4,670 0.00% Accounting Services 12,000 1,875 10,125 15.63% Auditing Services 250 40 210 0.00% Insurance - General Liability 3,671 3,166 505 86.24% Public Officials Insurance 3,005 2,592 413 66.26% Insurance - General Liability <th< th=""><th>REVENUES</th><th></th><th></th><th></th><th></th></th<>	REVENUES					
Special Assmnts- CDD Collected 307,351 395,922 88,571 128,82% Other Miscellaneous Revenues - 575 575 0.00% TOTAL REVENUES 1,050,320 1,125,316 74,996 107.14% EXPENDITURES - - 575 575 0.00% Miscellaneous Report 1,2000 3,200 8,800 26,67% ProfServ-Trustee Fees 4,100 5,533 (1,433) 134,95% Disclosure Report 4,200 4,750 (650) 113,10% District Counsel 10,000 13,807 (3,807) 138,07% District Manager 36,000 15,000 21,000 44,800 0.00% Website Compliance 1,500 - 1,500 0.00% Postage, Phone, Faxes, Copies 250 400 2,500 0.00% Insurance - General Liability 3,671 3,166 505 86,24% Insurance - Property & Casualty 36,864 32,603 4,261 88,44% Insurance	Rental Income	\$ -	\$ 300	\$ 300	0.00%	
Other Miscellaneous Revenues - 575 575 0.00% TOTAL REVENUES 1,050,320 1,125,316 74,996 107.14% EXPENDITURES - - 575 575 0.00% Supervisor Fees 12,000 3,200 8,800 26,67% ProfServ-Trustee Fees 4,100 5,533 (1,433) 134,95% Disclosure Report 4,200 4,750 (550) 113,10% District Counsel 10,000 3,807 (3,807) 138,07% District Engineer 4,500 3,390 1,110 75,33% Auditing Services 12,000 1,875 10,125 15,63% Auditing Services 1,500 0.00% Vestage, Phone, Faxes, Copies 250 40 210 16,00% Insurance - General Liability 3,671 3,166 505 86,24% Public Officials Insurance 3,005 2,592 413 86,24% Insurance - Property & Casualty 36,864 32,603 4,261 88,44% <td>Special Assmnts- Tax Collector</td> <td>742,969</td> <td>728,519</td> <td>(14,450)</td> <td>98.06%</td>	Special Assmnts- Tax Collector	742,969	728,519	(14,450)	98.06%	
TOTAL REVENUES 1,050,320 1,125,316 74,996 107.14% EXPENDITURES Administration Supervisor Fees 12,000 3,200 8,800 26.67% ProtServ-Trustee Fees 4,100 5,533 (1,433) 134.95% Disclosure Report 4,200 4,750 (550) 113.10% District Counsel 10,000 13,807 (3,807) 138.07% District Engineer 4,500 3,390 1,110 75.33% Additing Services 12,000 1,875 10,125 15.63% Auditing Services 4,900 - 4,900 0.00% Website Compliance 1,500 - 1,600% 0.00% Nubsitic Compliance 3,671 3,166 505 86.24% Public Officials Insurance 3,005 2,592 413 86.26% Insurance -Property & Casualty 36,864 32,603 4,261 88.44% Insurance Property & Casualty 36,864 32,600 - 2,500 0.00% <	Special Assmnts- CDD Collected	307,351	395,922	88,571	128.82%	
EXPENDITURES Administration Supervisor Fees 12,000 3,200 8,800 26,67% ProfServ-Trustee Fees 4,100 5,533 (1,433) 134,95% Disclosure Report 4,200 4,750 (550) 113,10% District Counsel 10,000 13,807 (3,807) 138,07% District Engineer 4,500 3,390 1,110 75,33% Accounting Services 12,000 1,875 10,125 15,63% Auditing Services 12,000 - 4,900 0.00% Website Compliance 1,500 - 1,500 0.00% Insurance - General Liability 3,671 3,166 505 86,24% Public Officials Insurance 3,005 2,550 4.00 0.00% Insurance Property & Casualty 36,864 32,603 4,261 88,44% Insurance Deductible 2,500 - 2,500 0.00% Legal Advertising 2,500 - 2,500 0.00%	Other Miscellaneous Revenues	-	575	575	0.00%	
Administration Supervisor Fees 12,000 3,200 8,800 26.67% ProfServ-Trustee Fees 4,100 5,533 (1,433) 134.95% Disclosure Report 4,200 4,750 (550) 113.10% District Counsel 10,000 13.807 (3.807) 138.07% District Engineer 4,500 3,390 1,110 75.33% District Manager 36,000 15,000 21,000 41.67% Accounting Services 12,000 1,875 10,125 15.63% Auditing Services 4,900 - 4,900 0.00% Website Compliance 1,500 - 1,500 0.00% Postage, Phone, Faxes, Copies 250 40 210 16.00% Insurance - General Liability 3,671 3,166 505 86.24% Public Officials Insurance 2,500 - 2,500 0.00% Legal Advertising 2,500 - 2,500 0.00% Website Administration <td< td=""><td>TOTAL REVENUES</td><td>1,050,320</td><td>1,125,316</td><td>74,996</td><td>107.14%</td></td<>	TOTAL REVENUES	1,050,320	1,125,316	74,996	107.14%	
Supervisor Fees 12,000 3,200 8,800 26.67% ProfServ-Trustee Fees 4,100 5,533 (1,433) 134.95% Disclosure Report 4,200 4,750 (550) 113.10% District Counsel 10,000 13,807 (3,807) 138.07% District Engineer 4,500 3,390 1,110 75.33% District Manager 36,000 15,000 21,000 41.67% Accounting Services 12,000 1,875 10,125 15.63% Auditing Services 4,900 - 4,900 0.00% Website Compliance 1,500 - 1,500 0.00% Insurance - General Liability 3,671 3,166 505 86.24% Public Officials Insurance 3,005 2,592 413 86.26% Insurance - Property & Casualty 36.864 32,603 4.261 88.44% Insurance Deductible 2,500 - 2,500 0.00% Legal Advertising 2,500 -	EXPENDITURES					
Supervisor Fees 12,000 3,200 8,800 26.67% ProfServ-Trustee Fees 4,100 5,533 (1,433) 134.95% Disclosure Report 4,200 4,750 (550) 113.10% District Counsel 10,000 13,807 (3,807) 138.07% District Engineer 4,500 3,390 1,110 75.33% District Manager 36,000 15,000 21,000 41.67% Accounting Services 12,000 1,875 10,125 15.63% Auditing Services 4,900 - 4,900 0.00% Website Compliance 1,500 - 1,500 0.00% Insurance - General Liability 3,671 3,166 505 86.24% Public Officials Insurance 3,005 2,592 413 86.26% Insurance - Property & Casualty 36.864 32,603 4.261 88.44% Insurance Deductible 2,500 - 2,500 0.00% Legal Advertising 2,500 -	Administration					
Disclosure Report 4,200 4,750 (550) 113.10% District Counsel 10,000 13,807 (3,807) 138.07% District Engineer 4,500 3,390 1,110 75.33% District Manager 36,000 15,000 21,000 41.67% Accounting Services 12,000 1,875 10,125 15.63% Auditing Services 4,900 - 4,900 0.00% Website Compliance 1,500 - 1,500 0.00% Postage, Phone, Faxes, Copies 250 40 210 16.00% Insurance - General Liability 3,671 3,166 505 86.24% Public Officials Insurance 3,005 2,592 413 86.26% Insurance - Property & Casualty 36,864 32,603 4,261 88.44% Insurance Deductible 2,500 - 2,500 0.00% Legal Advertising 2,500 - 2,500 0.00% Direct Mailings 2,500 - 2,50		12,000	3,200	8,800	26.67%	
District Counsel 10,000 13,807 (3,807) 138,07% District Engineer 4,500 3,390 1,110 75,33% District Manager 36,000 15,000 21,000 41,67% Accounting Services 12,000 1,875 10,125 15,63% Auditing Services 4,900 - 4,900 0.00% Website Compliance 1,500 - 1,500 0.00% Postage, Phone, Faxes, Copies 250 40 210 16.00% Insurance - General Liability 3,671 3,166 505 86.24% Public Officials Insurance 3,005 2,592 413 86.26% Insurance Property & Casualty 36,864 32,603 4,261 88.44% Insurance Deductible 2,500 - 2,500 0.00% Legal Advertising 2,500 - 2,500 0.00% Direct Mailings 2,500 - 2,500 0.00% Dues, Licenses, Subscriptions 175 1,903 <t< td=""><td>ProfServ-Trustee Fees</td><td>4,100</td><td>5,533</td><td>(1,433)</td><td>134.95%</td></t<>	ProfServ-Trustee Fees	4,100	5,533	(1,433)	134.95%	
District Engineer 4,500 3,390 1,110 75.33% District Manager 36,000 15,000 21,000 41.67% Accounting Services 12,000 1,875 10,125 15.63% Auditing Services 4,900 - 4,900 0.00% Website Compliance 1,500 - 1,500 0.00% Postage, Phone, Faxes, Copies 250 40 210 16.00% Insurance - General Liability 3,671 3,166 505 86.24% Public Officials Insurance 3,005 2,592 413 86.26% Insurance - Property & Casualty 36,864 32,603 4.261 88.44% Insurance Deductible 2,500 - 2,500 0.00% Legal Advertising 2,500 - 2,500 0.00% Website Administration 1,500 625 875 41.67% Office Supplies 200 781 (581) 390.50% Dues, Licenses, Subscriptions 175 1,903 <	Disclosure Report	4,200	4,750	(550)	113.10%	
District Manager 36,000 15,000 21,000 41.67% Accounting Services 12,000 1,875 10,125 15.63% Auditing Services 4,900 - 4,900 0.00% Website Compliance 1,500 - 1,500 0.00% Postage, Phone, Faxes, Copies 250 40 210 16.00% Insurance - General Liability 3,671 3,166 505 86.24% Public Officials Insurance 3,005 2,592 413 86.26% Insurance - Property & Casualty 36,864 32,603 4,261 88.44% Insurance Property & Casualty 36,864 32,603 4,261 88.44% Insurance Deductible 2,500 - 2,500 0.00% Legal Advertising 2,500 - 2,500 0.00% Website Administration 1,500 625 875 41.67% Office Supplies 200 781 (581) 390.50% Dues, Licenses, Subscriptions 175 1,903<	District Counsel	10,000	13,807	(3,807)	138.07%	
Accounting Services 12,000 1,875 10,125 15,63% Auditing Services 4,900 - 4,900 0.00% Website Compliance 1,500 - 1,500 0.00% Postage, Phone, Faxes, Copies 250 40 210 16.00% Insurance - General Liability 3,671 3,166 505 86.24% Public Officials Insurance 3,005 2,592 413 86.26% Insurance - Property & Casualty 36,864 32,603 4,261 88.44% Insurance Deductible 2,500 - 2,500 0.00% Legal Advertising 2,500 1,190 1,310 47.60% Direct Mailings 2,500 - 2,500 0.00% Bank Fees 250 - 250 0.00% Website Administration 1,500 625 875 41.67% Office Supplies 200 781 (581) 390.50% Dues, Licenses, Subscriptions 175 1,903 (1,728)	District Engineer	4,500	3,390	1,110	75.33%	
Auditing Services 4,900 - 4,900 0.00% Website Compliance 1,500 - 1,500 0.00% Postage, Phone, Faxes, Copies 250 40 210 16.00% Insurance - General Liability 3,671 3,166 505 86.24% Public Officials Insurance 3,005 2,592 413 86.26% Insurance - Property & Casualty 36,864 32,603 4,261 88.44% Insurance Deductible 2,500 - 2,500 0.00% Legal Advertising 2,500 1,190 1,310 47.60% Direct Mailings 2,500 - 2,500 0.00% Bank Fees 250 - 250 0.00% Website Administration 1,500 625 875 41.67% Office Supplies 200 781 (581) 390.50% Dues, Licenses, Subscriptions 175 1,903 (1,728) 1087.43% Electric Utility Services 275,000 10,646 74,35	District Manager	36,000	15,000	21,000	41.67%	
Website Compliance 1,500 - 1,500 0.00% Postage, Phone, Faxes, Copies 250 40 210 16.00% Insurance - General Liability 3,671 3,166 505 86.24% Public Officials Insurance 3,005 2,592 413 86.26% Insurance - Property & Casualty 36,864 32,603 4,261 88.44% Insurance Deductible 2,500 - 2,500 0.00% Legal Advertising 2,500 1,190 1,310 47.60% Direct Mailings 2,500 - 2,500 0.00% Bank Fees 250 - 2,500 0.00% Website Administration 1,500 625 875 41.67% Office Supplies 200 781 (581) 390.50% Dues, Licenses, Subscriptions 175 1,903 (1,728) 1087.43% Electric Utility Services 190,000 69,295 120,705 36.47% Utility - StreetLights 190,000 69,295	Accounting Services	12,000	1,875	10,125	15.63%	
Postage, Phone, Faxes, Copies 250 40 210 16.00% Insurance - General Liability 3,671 3,166 505 86.24% Public Officials Insurance 3,005 2,592 413 86.26% Insurance - Property & Casualty 36,864 32,603 4,261 88.44% Insurance Deductible 2,500 - 2,500 0.00% Legal Advertising 2,500 1,190 1,310 47.60% Direct Mailings 2,500 - 2,500 0.00% Bank Fees 250 - 250 0.00% Website Administration 1,500 625 875 41.67% Office Supplies 200 781 (581) 390.50% Dues, Licenses, Subscriptions 175 1,903 (1,728) 1087.43% Electric Utility Services 142,615 90,455 52,160 63.43% Utility - Electric 85,000 10,646 74,354 12.52% Utility - StreetLights 190,000 69,295 <td>Auditing Services</td> <td>4,900</td> <td>-</td> <td>4,900</td> <td>0.00%</td>	Auditing Services	4,900	-	4,900	0.00%	
Insurance - General Liability 3,671 3,166 505 86.24% Public Officials Insurance 3,005 2,592 413 86.26% Insurance - Property & Casualty 36,864 32,603 4,261 88.44% Insurance Deductible 2,500 - 2,500 0.00% Legal Advertising 2,500 1,190 1,310 47.60% Direct Mailings 2,500 - 2,500 0.00% Bank Fees 250 - 250 0.00% Website Administration 1,500 625 875 41.67% Office Supplies 200 781 (581) 390.50% Dues, Licenses, Subscriptions 175 1,903 (1,728) 1087.43% Electric Utility Services 142,615 90,455 52,160 63.43% Utility - Electric 85,000 10,646 74,354 12.52% Utility - StreetLights 190,000 69,295 120,705 36.47% Total Electric Utility Services 275,000	Website Compliance	1,500	-	1,500	0.00%	
Public Officials Insurance 3,005 2,592 413 86.26% Insurance -Property & Casualty 36,864 32,603 4,261 88.44% Insurance Deductible 2,500 - 2,500 0.00% Legal Advertising 2,500 1,190 1,310 47.60% Direct Mailings 2,500 - 2,500 0.00% Bank Fees 250 - 250 0.00% Website Administration 1,500 625 875 41.67% Office Supplies 200 781 (581) 390.50% Dues, Licenses, Subscriptions 175 1,903 (1,728) 1087.43% Flectric Utility Services 142,615 90,455 52,160 63.43% Utility - Electric 85,000 10,646 74,354 12.52% Utility - StreetLights 190,000 69,295 120,705 36.47% Total Electric Utility Services 275,000 79,941 195,059 29.07% Water Utility Services 275,000	Postage, Phone, Faxes, Copies	250	40	210	16.00%	
Insurance -Property & Casualty 36,864 32,603 4,261 88,44% Insurance Deductible 2,500 - 2,500 0.00% Legal Advertising 2,500 1,190 1,310 47,60% Direct Mailings 2,500 - 2,500 0.00% Bank Fees 250 - 2,500 0.00% Website Administration 1,500 625 875 41,67% Office Supplies 200 781 (581) 390,50% Dues, Licenses, Subscriptions 175 1,903 (1,728) 1087,43% Total Administration 142,615 90,455 52,160 63,43% Electric Utility Services 190,000 69,295 120,705 36,47% Utility - Electric 85,000 10,646 74,354 12,52% Utility Services 275,000 79,941 195,059 29,07% Water Utility Services 275,000 79,941 195,059 29,07%	Insurance - General Liability	3,671	3,166	505	86.24%	
Insurance Deductible 2,500 - 2,500 0.00% Legal Advertising 2,500 1,190 1,310 47.60% Direct Mailings 2,500 - 2,500 0.00% Bank Fees 250 - 250 0.00% Website Administration 1,500 625 875 41.67% Office Supplies 200 781 (581) 390.50% Dues, Licenses, Subscriptions 175 1,903 (1,728) 1087.43% Total Administration 142,615 90,455 52,160 63.43% Electric Utility Services 190,000 69,295 120,705 36.47% Utility - StreetLights 190,000 69,295 120,705 36.47% Total Electric Utility Services 275,000 79,941 195,059 29.07% Water Utility Services 1,059 (1,059) 0.00% 0.00%	Public Officials Insurance	3,005	2,592	413	86.26%	
Legal Advertising 2,500 1,190 1,310 47.60% Direct Mailings 2,500 - 2,500 0.00% Bank Fees 250 - 250 0.00% Website Administration 1,500 625 875 41.67% Office Supplies 200 781 (581) 390.50% Dues, Licenses, Subscriptions 175 1,903 (1,728) 1087.43% Total Administration 142,615 90,455 52,160 63.43% Electric Utility Services Utility - Electric 85,000 10,646 74,354 12.52% Utility - StreetLights 190,000 69,295 120,705 36.47% Total Electric Utility Services 275,000 79,941 195,059 29.07% Water Utility Services 275,000 79,941 195,059 29.07%	Insurance -Property & Casualty	36,864	32,603	4,261	88.44%	
Direct Mailings 2,500 - 2,500 0.00% Bank Fees 250 - 250 0.00% Website Administration 1,500 625 875 41.67% Office Supplies 200 781 (581) 390.50% Dues, Licenses, Subscriptions 175 1,903 (1,728) 1087.43% Total Administration 142,615 90,455 52,160 63.43% Electric Utility Services Utility - Electric 85,000 10,646 74,354 12.52% Utility - StreetLights 190,000 69,295 120,705 36.47% Total Electric Utility Services 275,000 79,941 195,059 29.07% Water Utility Services 275,000 79,941 195,059 29.07%	Insurance Deductible	2,500	-	2,500	0.00%	
Bank Fees 250 - 250 0.00% Website Administration 1,500 625 875 41.67% Office Supplies 200 781 (581) 390.50% Dues, Licenses, Subscriptions 175 1,903 (1,728) 1087.43% Total Administration 142,615 90,455 52,160 63.43% Electric Utility Services Utility - Electric 85,000 10,646 74,354 12.52% Utility - StreetLights 190,000 69,295 120,705 36.47% Total Electric Utility Services 275,000 79,941 195,059 29.07% Water Utility Services 275,000 79,941 195,059 29.07%	Legal Advertising	2,500	1,190	1,310	47.60%	
Website Administration 1,500 625 875 41.67% Office Supplies 200 781 (581) 390.50% Dues, Licenses, Subscriptions 175 1,903 (1,728) 1087.43% Total Administration 142,615 90,455 52,160 63.43% Electric Utility Services Utility - Electric 85,000 10,646 74,354 12.52% Utility - StreetLights 190,000 69,295 120,705 36.47% Water Utility Services 275,000 79,941 195,059 29.07% Water Utility - Water - 1,059 (1,059) 0.00%	Direct Mailings	2,500	-	2,500	0.00%	
Office Supplies 200 781 (581) 390.50% Dues, Licenses, Subscriptions 175 1,903 (1,728) 1087.43% Total Administration 142,615 90,455 52,160 63.43% Electric Utility Services Utility - Electric 85,000 10,646 74,354 12.52% Utility - StreetLights 190,000 69,295 120,705 36.47% Total Electric Utility Services 275,000 79,941 195,059 29.07% Water Utility Services - 1,059 (1,059) 0.00%	Bank Fees	250	-	250	0.00%	
Dues, Licenses, Subscriptions 175 1,903 (1,728) 1087.43% Total Administration 142,615 90,455 52,160 63.43% Electric Utility Services Utility - Electric 85,000 10,646 74,354 12.52% Utility - StreetLights 190,000 69,295 120,705 36.47% Total Electric Utility Services 275,000 79,941 195,059 29.07% Water Utility Services 0.00% 0.00% 0.00% 0.00%	Website Administration	1,500	625	875	41.67%	
Total Administration 142,615 90,455 52,160 63.43% Electric Utility Services Utility - Electric 85,000 10,646 74,354 12.52% Utility - StreetLights 190,000 69,295 120,705 36.47% Total Electric Utility Services 275,000 79,941 195,059 29.07% Water Utility Services - 1,059 (1,059) 0.00%	Office Supplies	200	781	(581)	390.50%	
Electric Utility Services Utility - Electric 85,000 10,646 74,354 12.52% Utility - StreetLights 190,000 69,295 120,705 36.47% Total Electric Utility Services 275,000 79,941 195,059 29.07% Water Utility Services - 1,059 (1,059) 0.00%	Dues, Licenses, Subscriptions	175	1,903	(1,728)	1087.43%	
Utility - Electric 85,000 10,646 74,354 12.52% Utility - StreetLights 190,000 69,295 120,705 36.47% Total Electric Utility Services 275,000 79,941 195,059 29.07% Water Utility Services - 1,059 (1,059) 0.00%	Total Administration	142,615	90,455	52,160	63.43%	
Utility - StreetLights 190,000 69,295 120,705 36.47% Total Electric Utility Services 275,000 79,941 195,059 29.07% Water Utility Services - 1,059 (1,059) 0.00%	Electric Utility Services					
Total Electric Utility Services 275,000 79,941 195,059 29.07% Water Utility Services	Utility - Electric	85,000	10,646	74,354	12.52%	
Water Utility Services Utility - Water - 1,059 (1,059) 0.00%	Utility - StreetLights	190,000	69,295	120,705	36.47%	
Utility - Water - 1,059 (1,059) 0.00%	Total Electric Utility Services	275,000	79,941	195,059	29.07%	
Utility - Water - 1,059 (1,059) 0.00%	Water Utility Services					
	Utility - Water		1,059	(1,059)	0.00%	
	Total Water Utility Services		1,059	(1,059)	0.00%	

Statement of Revenues, Expenditures and Changes in Fund Balances

For the Period Ending February 29, 2024 General Fund (001) *(In Whole Numbers)*

ACCOUNT DESCRIPTION	ANNUAL ADOPTED BUDGET	YEAR TO DATE ACTUAL	VARIANCE (\$) FAV(UNFAV)	YTD ACTUAL AS A % OF ADOPTED BUD
Other Physical Environment				
ProfServ-Field Management	12,000	5,000	7,000	41.67%
ProfServ-Wildlife Management Service	11,200	6,200	5,000	55.36%
Waterway Management	2,500	4,926	(2,426)	197.04%
Contracts-Janitorial Services	14,952	2,972	11,980	19.88%
Contracts-Pools	19,200	10,545	8,655	54.92%
Contracts-Trash & Debris Removal	9,000	740	8,260	8.22%
Contracts - Landscape	329,653	127,234	202,419	38.60%
Amenity Center Pest Control	1,800	360	1,440	20.00%
Security	6,000	-	6,000	0.00%
Onsite Staff	35,000	-	35,000	0.00%
R&M-Monument, Entrance & Wall	2,500	3,375	(875)	135.00%
Landscape - Annuals	18,000	-	18,000	0.00%
Landscape - Mulch	35,000	-	35,000	0.00%
Landscape Maintenance	7,000	-	7,000	0.00%
R&M-Security Cameras	2,000	-	2,000	0.00%
Plant Replacement Program	30,000	745	29,255	2.48%
R&M - Amenity Center	10,000	5,567	4,433	55.67%
Sidewalk & Pavement Repair	2,000	-	2,000	0.00%
Garbage Collection	3,000	-	3,000	0.00%
Miscellaneous Maintenance	10,000	200	9,800	2.00%
Irrigation Maintenance	24,000	12,024	11,976	50.10%
Aquatic Maintenance	26,000	7,020	18,980	27.00%
Aquatic Plant Replacement	5,000	-	5,000	0.00%
Access Control Maintenance & Repair	5,000	-	5,000	0.00%
Janitorial Supplies	1,500	-	1,500	0.00%
Op Supplies - Pool Chemicals	3,000	-	3,000	0.00%
Dog Waste Station Supplies	2,400	975	1,425	40.63%
Amenities Furniture & Fixtures	5,000		5,000	0.00%
Total Other Physical Environment	632,705	187,883	444,822	29.70%
TOTAL EXPENDITURES	1,050,320	359,338	690,982	34.21%
Excess (deficiency) of revenues				
Over (under) expenditures		765,978	765,978	0.00%
FUND BALANCE, BEGINNING (OCT 1, 2023)		35,065		
FUND BALANCE, ENDING		\$ 801,043		

Statement of Revenues, Expenditures and Changes in Fund Balances

For the Period Ending February 29, 2024 Series 2021 Debt Service Fund (202) (In Whole Numbers)

ACCOUNT DESCRIPTION	ANNUAL ADOPTED BUDGET	YEAR TO DATE ACTUAL		RIANCE (\$) AV(UNFAV)	YTD ACTUAL AS A % OF ADOPTED BUD
REVENUES					
Interest - Investments	\$ -	\$	14,287	\$ 14,287	0.00%
Special Assmnts- Tax Collector	991,775		888,934	(102,841)	89.63%
TOTAL REVENUES	991,775		903,221	(88,554)	91.07%
EXPENDITURES					
Debt Service					
Principal Debt Retirement	370,000		-	370,000	0.00%
Interest Expense	621,775		313,316	 308,459	50.39%
Total Debt Service	991,775		313,316	 678,459	31.59%
TOTAL EXPENDITURES	991,775		313,316	678,459	31.59%
Excess (deficiency) of revenues					
Over (under) expenditures			589,905	 589,905	0.00%
FUND BALANCE, BEGINNING (OCT 1, 2023)			1,366,211		
FUND BALANCE, ENDING		\$	1,956,116		

Statement of Revenues, Expenditures and Changes in Fund Balances

For the Period Ending February 29, 2024 Series 2022 Debt Service Fund (203) (In Whole Numbers)

ACCOUNT DESCRIPTION	ANNUAL ADOPTED BUDGET	Y	EAR TO DATE ACTUAL	VARIANCE (\$) FAV(UNFAV)		YTD ACTUAL AS A % OF ADOPTED BUD
REVENUES						
Interest - Investments	\$-	\$	11,035	\$	11,035	0.00%
Special Assmnts- CDD Collected	443,575		339,070		(104,505)	76.44%
TOTAL REVENUES	443,575		350,105		(93,470)	78.93%
EXPENDITURES						
Debt Service						
Principal Debt Retirement	90,000		-		90,000	0.00%
Interest Expense	353,575		177,828		175,747	50.29%
Total Debt Service	443,575		177,828		265,747	40.09%
TOTAL EXPENDITURES	443,575		177,828		265,747	40.09%
Excess (deficiency) of revenues						
Over (under) expenditures			172,277		172,277	0.00%
FUND BALANCE, BEGINNING (OCT 1, 2023)			456,752			
FUND BALANCE, ENDING		\$	629,029			

BERRY BAY COMMUNITY DEVELOPMENT DISTRICT

Statement of Revenues, Expenditures and Changes in Fund Balances

For the Period Ending February 29, 2024 Series 2021 Capital Projects Fund (302) *(In Whole Numbers)*

ACCOUNT DESCRIPTION	 ANNUAL ADOPTED BUDGET	Y	EAR TO DATE	VARIANCE (\$) FAV(UNFAV)		YTD ACTUAL AS A % OF ADOPTED BUD
REVENUES						
Interest - Investments	\$ -	\$	12,332	\$	12,332	0.00%
TOTAL REVENUES	-		12,332		12,332	0.00%
EXPENDITURES						
TOTAL EXPENDITURES	-		-		-	0.00%
Excess (deficiency) of revenues						
Over (under) expenditures	 -		12,332		12,332	0.00%
FUND BALANCE, BEGINNING (OCT 1, 2023)			(97,354)			
FUND BALANCE, ENDING		\$	(85,022)			

BERRY BAY COMMUNITY DEVELOPMENT DISTRICT

Statement of Revenues, Expenditures and Changes in Fund Balances

For the Period Ending February 29, 2024 Series 2022 Capital Projects Fund (303) *(In Whole Numbers)*

ACCOUNT DESCRIPTION	ANNUAL ADOPTED BUDGET	ADOPTED		VARIANCE (\$) FAV(UNFAV)		YTD ACTUAL AS A % OF ADOPTED BUD	
REVENUES							
Interest - Investments	\$	- \$	1,167	\$	1,167	0.00%	
Special Assmnts- CDD Collected		-	88,854		88,854	0.00%	
TOTAL REVENUES		-	90,021		90,021	0.00%	
EXPENDITURES Construction In Progress							
Construction in Progress		-	165,324		(165,324)	0.00%	
Total Construction In Progress			165,324		(165,324)	0.00%	
TOTAL EXPENDITURES			165,324		(165,324)	0.00%	
Excess (deficiency) of revenues Over (under) expenditures			(75,303)		(75,303)	0.00%	
FUND BALANCE, BEGINNING (OCT 1, 2023)			75,534				
FUND BALANCE, ENDING		\$	231				

BERRY BAY COMMUNITY DEVELOPMENT DISTRICT

Statement of Revenues, Expenditures and Changes in Fund Balances

For the Period Ending February 29, 2024 General Fixed Assets Account Group Fund (900)

(In Whole Numbers)

ACCOUNT DESCRIPTION	ANNUAL ADOPTED BUDGET		O DATE UAL	VARIANCE (\$) FAV(UNFAV)	YTD ACTUAL AS A % OF ADOPTED BUD
REVENUES					
TOTAL REVENUES	-		-	-	0.00%
EXPENDITURES					
TOTAL EXPENDITURES	-		-	-	0.00%
Excess (deficiency) of revenues Over (under) expenditures	-		-		0.00%
FUND BALANCE, BEGINNING (OCT 1, 2023)		18,	416,090		
FUND BALANCE, ENDING		\$ 18,	416,090		

Agenda Page 112

BERRY BAY CDD

Bank Reconciliation

Bank Account No.	6498	TRUIST - GF Operating		
Statement No.	02_24			
Statement Date	2/29/2024			
G/L Balance (LCY)	687,867.37		Statement Balance	756,186.22
G/L Balance	687,867.37		Outstanding Deposits	0.00
Positive Adjustments	0.00		-	
			Subtotal	756,186.22
Subtotal	687,867.37		Outstanding Checks	68,318.85
Negative Adjustments	0.00		Differences	0.00
Ending G/L Balance	687,867.37		Ending Balance	687,867.37
Difference	0.00			

Posting Date	Document Type	Document No.	Description	Amount	Cleared Amount	Difference
Checks						
1/18/2024	Payment	453	NICHOLAS J. DISTER	200.00	200.00	0.00
2/1/2024	Payment	457	AQUATIC WEED CONTROL	2,517.00	2,517.00	0.00
2/1/2024	Payment	458	INFRAMARK LLC	11,454.33	11,454.33	0.00
2/1/2024	Payment	459	JNJ CLEANING SERVICES LLC	1,246.00	1,246.00	0.00
2/1/2024	Payment	460	NEPTUNE MULTI SERVICES	585.00	585.00	0.00
2/1/2024	Payment	461	NORTH RIVER FENCE, LLC	375.00	375.00	0.00
2/1/2024	Payment	462	SUNRISE LANDSCAPE	1,085.02	1,085.02	0.00
2/1/2024	Payment	463	SWINE SOLUTIONS	1,550.00	1,550.00	0.00
2/1/2024	Payment	464	TIMES PUBLISHING COMPANY	463.00	463.00	0.00
2/1/2024	Payment	DD187	Payment of Invoice 000839	196.25	196.25	0.00
2/6/2024	Payment	DD189	Payment of Invoice 000834	688.29	688.29	0.00
2/6/2024	Payment	DD190	Payment of Invoice 000836	557.33	557.33	0.00
2/6/2024	Payment	DD191	Payment of Invoice 000862	32.29	32.29	0.00
2/7/2024	Payment	465	AQUATIC WEED CONTROL	2,139.00	2,139.00	0.00
2/7/2024	Payment	466	BERRY BAY CDD	956.99	956.99	0.00
2/7/2024	Payment	467	BLUE LIFE POOL SERVICE LLC	4,000.00	4,000.00	0.00
2/7/2024	Payment	468	CARLOS DE LA OSSA	200.00	200.00	0.00
2/7/2024	Payment	470	COLWILL ENGINEERING TECHNOLOGIES	625.00	625.00	0.00
2/7/2024	Payment	471	INFRAMARK LLC	535.53	535.53	0.00
2/7/2024	Payment	472	JNJ CLEANING SERVICES LLC	1,296.00	1,296.00	0.00
2/7/2024	Payment	473	KELLY ANN EVANS	200.00	200.00	0.00
2/7/2024	Payment	474	NICHOLAS J. DISTER	200.00	200.00	0.00
2/7/2024	Payment	476	SEBEES PEST SOLUTIONS	90.00	90.00	0.00
2/7/2024	Payment	477	SPEAREM ENTERPRISES LLC	480.00	480.00	0.00
2/7/2024	Payment	478	SUNRISE LANDSCAPE	8,563.03	8,563.03	0.00
2/14/2024	Payment	479	BERRY BAY CDD	3,064.11	3,064.11	0.00
2/14/2024	Payment	481	INFRAMARK LLC	4,850.00	4,850.00	0.00
2/14/2024	Payment	482	SPEAREM ENTERPRISES LLC	200.00	200.00	0.00
2/14/2024	Payment	483	STRALEY ROBIN VERICKER	3,970.00	3,970.00	0.00
2/14/2024	Payment	484	SUNRISE LANDSCAPE	25,925.05	25,925.05	0.00
2/18/2024	Payment	DD188	Payment of Invoice 000925	72.98	72.98	0.00

BERRY BAY CDD

Bank Reconciliation

Posting Date	Document Type	Document No.	Description		Amount	Cleared Amount	Difference
Total Chec	ks				78,317.20	78,317.20	0.00
Deposits							
2/2/2024		JE000453	DS paymt tax collector	G/L	1,671.31	1,671.31	0.00
2/6/2024		JE000398	CK#97# - Clubhouse Rental	G/L	100.00	100.00	0.00
2/6/2024		JE000399	CK#2869### - Key	G/L	25.00	25.00	0.00
2/6/2024		JE000400	CK#136## - Key	G/L	25.00	25.00	0.00
2/6/2024		JE000401	MO########### - Key	G/L	25.00	25.00	0.00
2/7/2024		JE000454	DS payment tax collector	G/L	5,351.23	5,351.23	0.00
2/12/2024		JE000402	CK#2711### - Easement Request Fee	G/L	250.00	250.00	0.00
2/14/2024		JE000403	CK#1837085###### - DS and O&M	G/L	109,771.79	109,771.79	0.00
2/26/2024		JE000444	CK#1081### - Clubhouse Rental	G/L	100.00	100.00	0.00
2/26/2024		JE000445	MO########### - Clubhouse Rental	G/L	100.00	100.00	0.00
Total Depo	sits				117,419.33	117,419.33	0.00
Outstandir	ng Checks						
1/18/2024	Payment	454	RYAN MOTKO		200.00	0.00	200.00
2/7/2024	Payment	469	CITY-WIDE CLEANING LLC		320.00	0.00	320.00
2/7/2024	Payment	475	RYAN MOTKO		200.00	0.00	200.00
2/14/2024	Payment	480	CITY-WIDE CLEANING LLC		330.00	0.00	330.00
2/26/2024	Payment	485	BERRY BAY CDD		65,001.00	0.00	65,001.00
2/26/2024	Payment	486	BLUE LIFE POOL SERVICE LLC		285.00	0.00	285.00
2/26/2024	Payment	487	SUNRISE LANDSCAPE		745.38	0.00	745.38
2/26/2024	Payment	488	TECO		1,237.47	0.00	1,237.47
Total	Outstanding	Checks			68,318.85		68,318.85

Fifth Order of Business

5Ci.

BERRY BAY SITE INSPECTION REPORT. 3/13/24, 6:14 PM

Berry Bay. CDD.

Wednesday, March 13, 2024

Prepared For Board of supervisors.

71 Issues Identified





Pond # 1.

Assigned To First Choice Aquatics. The pond is a bit murky, but it looks good overall.



Pond #2.

Assigned To First Choice Aquatics. The pond is heavily receded. The tarps in the pond have been scheduled to be removed.



Pond # 3.

Assigned To First Choice Aquatics. The pond looks good.



Pond # 4. Assigned To First Choice Aquatics. The receded pond looks good overall.



Pond # 4.

Assigned To First Choice Aquatics. Wash-outs.



Pond # 5. Assigned To First Choice Aquatics. The pond looks good.



Pond # 6.

Assigned To First Choice Aquatics. There is dead torpedo grass in the pond, but the pond looks good overall.



Pond # 7.

Assigned To First Choice Aquatics. There is torpedo grass in the pond, but the pond looks good overall.



Pond # 8.

Assigned To First Choice Aquatics. The pond vendor will submit an estimate to remove the excessive amount of dead torpedo grass in the pond.



Pond # 9.

Assigned To First Choice Aquatics. There is torpedo grass in the pond, but the pond looks good overall.




Pond # 10.

Assigned To First Choice Aquatics. The heavily receded pond has spike rush.



Pond # 11.

Assigned To First Choice Aquatics. There is dead torpedo grass and a marginal amount of Hydrilla in the pond, but the pond looks good overall



Pond # 12. Assigned To First Choice Aquatics. The pond looks good.



Pond # 13.

Assigned To First Choice Aquatics. There is contractor debris in the pond, but the pond looks good.



Pond # 13. Assigned To Distric

Assigned To District manager. Wash-out.



Pond # 14.

Assigned To First Choice Aquatics. There is dead torpedo grass in the pond, but the pond looks good overall.



Pond # 15.

Assigned To First Choice Aquatics. The pond looks good.



Pond # 16.

Assigned To First Choice Aquatics. There is dead torpedo grass in the pond, but the pond looks good overall. 

Pond # 17. Assigned To First Choice Aquatics. The pond looks good.

Pond # 18. Assigned To First Choice Aquatics. The receded pond looks good overall.




Pond # 19.

Assigned To First Choice Aquatics. There is dead filamentous algae in the pond. The pond should show improvement within 10 to 15 days.



Pond # 20. Assigned To First Choice Aquatics. The heavily receded pond looks good overall.



Pond # 21.

Assigned To First Choice Aquatics. There is dead torpedo grass in the pond, but the pond looks good overall.



Pond # 22.

Assigned To First Choice Aquatics. There is dead torpedo grass in the pond, but the pond looks good overall.



Berry Grove Boulevard.

Assigned To Sunrise.

The South side entrance façade is clean and looks good.



301.

Assigned To Sunrise. Heading South on the sidewalk looks good.



Berry Grove Boulevard.

Assigned To Sunrise.

The entrance to the boulevard looks good.



Berry Grove Boulevard.

Assigned To Sunrise. The North side entrance façade is clean and looks good.



301.

Assigned To Sunrise.

Heading North on the sidewalk looks good.



Berry Grove Boulevard.


Assigned To Sunrise. Trim all hangers and dead palm fronds on the palm trees.




Berry Grove Boulevard.

Assigned To Sunrise.

Ornamental cutbacks are needed on the median.



Berry Grove Boulevard. Assigned To Sunrise. The Pine trees are healthy and look good.



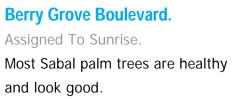
Berry Grove Boulevard.


Assigned To Sunrise. The overall turf conditions on the boulevard have improved.



Berry Grove Boulevard Assigned To Sunrise. The turf looks good on the South side of the boulevard.







Berry Grove Boulevard. Assigned To Sunrise. Turf conditions on the median have improved.



Eagle Rock Assigned To Sunrise. The turf fertility needs some improvement.



Berry Grove Boulevard Assigned To District manager. There are two dead Sabal palm trees at the intersection of Marine Grass.



Berry Grove Boulevard

Assigned To Sunrise. The Bulbine plant fertility is poor. Suitable plant replacement may be a better choice.



Berry Grove Boulevard. Assigned To Sunrise. The roundabout looks good.



Star Anise. Assigned To Sunrise. The turf fertility needs improvement.



Gumbo Limbo.

Assigned To Sunrise.

The pocket park is clean and looks good.



Juniper Cove.

Assigned To Sunrise.

The newly planted Sabal palm tree fertility is not good. Check the condition of the tree weekly, and report back any noticeable decline in the tree.




Berry Grove Boulevard Assigned To Sunrise. There were 14 warranty replacement Sabal palm trees installed

throughout the community.



King Fern. Assigned To Sunrise. The turf fertility conditions are improving.



King Fern. Assigned To Sunrise. The turf fertility needs improvement.

Dug Creek. Assigned To District manager. Newly planted hardwood trees.





Juniper Cove. Assigned To Sunrise. The turf, plants, and trees are healthy and look good.



Night Tide. Assigned To Sunrise. The South side entrance to the amenity looks good.



Amenity center.

Assigned To Clubhouse manager. The amenity center is clean and looks good. All bathrooms are clean and fully functional.



Amenity center. Assigned To Clubhouse manager.

The mailboxes are clean and look good.



Amenity center. Assigned To Sunrise. The dog park looks good.



Amenity center. Assigned To Clubhouse manager. The basketball court looks good overall.




Amenity center. Assigned To Clubhouse manager. The pickle ball court looks good.



Amenity center. Assigned To Clubhouse manager. The picnic pavilion is clean and looks good.



Amenity center. Assigned To Clubhouse manager. The playground is clean and looks good.





Assigned To Sunrise.

Replacing a dead or missing plant material.



Plumeria.

Assigned To Sunrise. The pocket park is clean and looks good.



Marine Grass. Assigned To Sunrise. The turf fertility needs significant improvement.



Silver Scallop. Assigned To District manager. Construction progress.

Agenda Page 147

Fiddle Fig. Assigned To District manager. Construction progress.





Amenity center. Assigned To Sunrise. Remove the dead Paurotis palm stalk.

Amenity center. Assigned To Sunrise. Trim the dead palm fronds.





Amenity center. Assigned To Clubhouse manager. The table and chairs are clean and look good.



Amenity center. Assigned To Sunrise. The turf fertility needs significant improvement.



Amenity center. Assigned To Blue Life. The pool is clear and blue.



Amenity center.

Assigned To Clubhouse manager. The chaise lounges and umbrellas are clean and look good.



Amenity center.


Assigned To Sunrise. The palm trees surrounding the amenity center have been fertilized and should show improved fertility within the month.



Amenity center.

Assigned To Sunrise.

The Bismarck palm tree needs to be evaluated regarding its fertility. Report your findings back to Inframark.



Amenity center. Assigned To Sunrise. Trim back to plant material away from the lounges and chairs.



Amenity center.

Assigned To Sunrise.

The Sabal palm tree is dead and needs to be replaced under warranty.

NO RESPONSES RECEIVED FROM VENDORS

5Cii



AQUATIC WEED CONTROL, Inc.

Orlando - Ft. Myers - Tampa - Daytona Beach 800-543-6694

Lake & Wetland Customer Service Report

Job Name:			
Customer N	lumber: 1289	Customer: BERRY BAY CDD	
Technician:	Shelby		
Date:	03/11/2024	Time: 09:43 AM	

Customer Signature:

Waterway Treatment	Algae	Submersed Weeds	Grasses and brush	Floating Weeds	Blue Dye	Inspection	Request for Service	Restriction	# of days
1	х		х						
2	х		x						
3	х		х						
4	х		x						
5	x	x	x						
6	х		x						
7	х		х						
8	x	x	x						
9	х	x	x						

<u>CLARITY</u>	FLOW None Slight Visible	METHOD ATV Airboat Backpack	□ Boat □ Truck	CARP PROGRAM	<u>WATER LEV</u> □ High d □ Normal ⊠ Low	YEL WEATHER □ Clear □ Cloudy ⊠ Windy □ Rainy
FISH and WILD	LIFE OBSERV	ATIONS				
🛛 Alligator	🗆 Ca	tfish	□ Gallinules	□ Osprey	□ Woodstork	
🗆 Anhinga	🗆 Co	ots	🗆 Gambusia	□ Otter		
□ Bass	🗆 Co	rmorant	🛛 Herons	□ Snakes		
🗆 Bream	🛛 Egi	rets	□ Ibis	⊠ Turtles		
NATIVE WETLA	ND HABITAT	MAINTENANCE		Beneficial \	Vegetation Notes:	
□ Arrowhea	ad 🗆	Bulrush	🗆 Golden Canna		aiad	
🗆 Васора		Chara	Gulf Spikerush	🗆 Pie	ckerelweed	
□ Blue Flag	Iris 🗌	Cordgrass	🗆 Lily	□ So	oft Rush	□

















AQUATIC WEED CONTROL, Inc.

Orlando - Ft. Myers - Tampa - Daytona Beach 800-543-6694

Lake & Wetland Customer Service Report

Job Name	:		
Customer	Number: 1289	Customer: BERRY BAY CDD	
Techniciar	n: Aleksey Solano		
Date: 03/11/2024		Time: 02:03 PM	

Customer Signature:

Waterway Treatment	Algae	Submersed Weeds	Grasses and brush	Floating Weeds	Blue Dye	Inspection	Request for Service	Restriction	# of days
11	х		x						
21	х		x						
10			х						
12	х		x						
13			x						
14			x						
15	х		х						
20	х		x						
22	х		x						

CLARITY	FLOW ☐ None ⊠ Slight ☐ Visible	METHOD ATV Airboat Backpack	□ Boat □ Truck	CARP PROGRAM Carp observed Barrier Inspected	WATER LEV □ High □ Normal ⊠ Low	VEATHER □ Clear ⊠ Cloudy ⊠ Windy □ Rainy
FISH and WILD	LIFE OBSERV	ATIONS				
🛛 Alligator	🗆 Ca	tfish	□ Gallinules	Osprey	□ Woodstork	
🛛 Anhinga	🛛 Co	ots	🗆 Gambusia	□ Otter		
□ Bass	🗆 Co	rmorant	□ Herons	□ Snakes		
🗆 Bream	🗆 Eg	rets	🗵 Ibis	⊠ Turtles		
NATIVE WETLA		MAINTENANCE		Beneficial Ve	getation Notes:	
🛛 Arrowhea	ad 🛛	Bulrush	Golden Canna	🗆 Naia	d	□
🗆 Васора		Chara	🛛 Gulf Spikerush	🛛 Picko	erelweed	
🗆 Blue Flag	Iris 🗌	Cordgrass	🗆 Lily	□ Soft	Rush	□

















AQUATIC WEED CONTROL, Inc.

Orlando - Ft. Myers - Tampa - Daytona Beach 800-543-6694

Lake & Wetland Customer Service Report

Job Name:			
Customer N	lumber: 1289	Customer: BERRY BAY CDD	
Technician:	Aleksey Solano		
Date: 03/11/2024		Time: 04:11 PM	

Customer Signature:

Waterway Treatment	Algae	Submersed Weeds	Grasses and brush	Floating Weeds	Blue Dye	Inspection	Request for Service	Restriction	# of days
17			х						
19	х		х						
18	х		х						

<u>CLARITY</u>	FLOW ☐ None ⊠ Slight ☐ Visible	METHOD	□ Boat □ Truck	CARP PROGRAM Carp observed	WATER LEV □ High □ Normal ⊠ Low	<pre>/EL WEATHER □ Clear ⊠ Cloudy ⊠ Windy □ Rainy</pre>	
FISH and WILD	LIFE OBSERV	ATIONS					
🛛 Alligator	🗆 Ca	tfish	□ Gallinules	Osprey	□ Woodstork		
🛛 Anhinga	🛛 Co	ots	🗆 Gambusia	□ Otter			
□ Bass	🗆 Co	rmorant	□ Herons	□ Snakes			
🗆 Bream	🛛 Eg	rets	🛛 Ibis	⊠ Turtles			
NATIVE WETLAND HABITAT MAINTENANCE Beneficial Vegetation Notes:							
🛛 Arrowhea	ad 🛛	Bulrush	Golden Canna	🗆 Naiac	I	□	
🗆 Васора		Chara	🗵 Gulf Spikerush	🛛 Picke	relweed		
□ Blue Flag	Iris 🗌	Cordgrass	🗆 Lily	□ Soft F	Rush	□	

